

INTERNATIONAL TELECOMMUNICATION UNION

STANDARDIZATION SECTOR

TELECOMMUNICATION

SG15-TD486R1/WP3

STUDY GROUP 15

STUDY PERIOD 2017-2020

Original: English

Question(s): 14/15TD Editor G.8152.1 Source: Editor draft of new Recommendation G.8152.1 "OAM Information/Data Title: Models for MPLS-TP Network Element" **Purpose:** Proposal **Contact:** Rod LU Tel: +86 15801696688 - 34572 China Mobile Communications E-mail: urongduo@chinamobile.com Corporation P.R. China Tel: Ze Gang BAI

Contact: +86.18971556581 China Information Communication Email: zgbai@fiberhome.com **Technologies Group** P.R. China

Keywords: G.8152.1, Information Model, MPLS-TP, OAM

The document contains the editor version of draft new Recommendation G.8152.1 **Abstract:** "OAM Information/Data Models for MPLS-TP Network Element", v0.05.

Document history:

| Version | Date | Description |
|---------|--|--|
| 0.01 | WD1214-19 (01/2019 Wuhan) | Initial version based on wd1214-31, wd1214-33 and wd1214-35 (01/2019). |
| 0.02 | WD14-20 (04/2019) Xi'an TD377/3 (7/2019) Geneva | Modified Clause 6 and Clause 7 according to wd14-34, wd14-36 and discussion suggestion |

Geneva, 27 January - 7 February 2020

SG15-TD486R1/WP3

| Version | Date | Description |
|---------|------------------------------------|--|
| 0.03 | WD14-20 (07/2019) Geneva | Modified Clause 4 according to C-1232 and discussion suggestion Add Clause 6.1 to 6.4 according to C-1232 and discussion suggestion Modified Clause 7.1 and 7.3 according to C-1233 and C-1444 and discussion suggestion Add Appendix I according to C-1233 discussion suggestion |
| 0.04 | WD14-15 (09/2019) Gothenburg | Modified Figure 7-5 and Table 7-4 in Clause 7 according to WD14-28 Modified Table 6-1 according to WD14-25 and discussion Moving Table7-1 ~ Table7-4 to Appendix II according to discussion |
| 0.05 | TD486R1 (01/2020) Geneva | As per C1784: Add high-level description and diagrams to clause 7 Update the text and diagrams of clause 7 Update the Appendix II with Table II-5 Use the UML model files to update sub-clause 7.4 As per C1804: add initial version of YANG model |

Contents

| 1 | Scop | be | | <u>5</u> 4 |
|---|------|----------|--|-------------------------|
| 2 | Refe | rences | | <u>5</u> 4 |
| 3 | Defi | nitions | | <u>6</u> 5 |
| | 3.1 | Ter | rms defined elsewhere | <u>6</u> 5 |
| | 3.2 | Te | rms defined in this Recommendation | <u>7</u> 5 |
| 4 | Abb | reviatio | ns and acronyms | <u>7</u> 5 |
| 5 | Con | vention | s | <u>10</u> 8 |
| | 5.1 | Inf | ormation modeling conventions | <u>10</u> 8 |
| | | 5.1.1 | UML modelling conventions | <u>10</u> 8 |
| | | 5.1.2 | Model Artefact Lifecycle Stereotypes conventions | <u>10</u> 8 |
| | | 5.1.3 | Forwarding entity terminology conventions | <u>10</u> 9 |
| | | 5.1.4 | Conditional package conventions | <u>10</u> 9 |
| | | 5.1.5 | Pictorial diagram conventions | <u>10</u> 9 |
| | 5.2 | Eq | uipment function conventions | <u>10</u> 9 |
| | | 5.2.1 | Maintenance entity group end point (MEP) [ITU-T G.8121] | <u>10</u> 9 |
| | | 5.2.2 | Maintenance entity group intermediate point (MIP) [ITU-T G.8121] | <u>10</u> 9 |
| | | 5.2.3 | MEPs and MIPs along a Maintenance Entity | <u>11</u> 9 |
| | 5.3 | Co | lor Conventions | <u>11</u> 9 |
| 6 | Fund | ctions o | f MPLS-TP OAM | <u>11</u> 9 |
| | 6.1 | Co | ntinuity check and connectivity verification | <u>12</u> 11 |
| | 6.2 | Re | mote defect indication | <u>13</u> 11 |
| | 6.3 | Ala | arm indication | <u>13</u> 11 |
| | 6.4 | Lo | cked signal | <u>13</u> 11 |
| | 6.5 | Cli | ent signal fail | <u>14</u> 11 |
| | 6.6 | Co | nnectivity verification | <u>14</u> 11 |
| | 6.7 | Lo | ss measurement | <u>14</u> 11 |
| | | 6.7.1 | Loss measurement 1-way | <u>14</u> 11 |

| | | 6.7.2 | Loss measurement 2-way | <u>14</u> 11 |
|---|------|---|---|--|
| | 6.8 | De | lay measurement | <u>14</u> 11 |
| | | 6.8.1 | Delay measurement 1-way | <u>15</u> 11 |
| | | 6.8.2 | Delay measurement 2-way | <u>15</u> 11 |
| | 6.9 | Dia | agnostic test | <u>1512</u> |
| | | 6.9.1 | Out-of-service test | |
| | | 6.9.2 | In-service test | |
| | 6.10 |) Ro | ute tracing | <u>1612</u> |
| 7 | Info | rmation | Model of MPLS-TP OAM | |
| | 7.1 | Ree | quired Object Classes | |
| | 7.2 | Ree | quired Main objects and Attributes | |
| | | 7.2.1 | Termination Points | |
| | | 7.2.2 | MEP attributes | |
| | | 7.2.3 | MIP attributes | <u>39</u> 18 |
| | | 7.2.4 | MEP and MIP operations | <u>40</u> 19 |
| | 7.3 | Ree | quired attributes | ot defined.20 |
| | | 7.3.1 | Continuity check and connectivity verification (CC/CV) | 1500 |
| | | 7.5.1 | | <u>47</u> 20 |
| | | 7.3.2 | Alarm indication signal (AIS) | |
| | | | • • • • | <u>47</u> 20 |
| | | 7.3.2 7.3.3 | Alarm indication signal (AIS) | <u>4720 <u>47</u>20</u> |
| | | 7.3.2 7.3.3 | Alarm indication signal (AIS) | <u>47</u> 20 <u>47</u> 20 <u>47</u> 20 |
| | | 7.3.27.3.37.3.4 | Alarm indication signal (AIS) Client signal fail (CSF) Locked signal (Lock report) | <u>47</u> 20 <u>47</u> 20 <u>47</u> 20 <u>47</u> 21 |
| | | 7.3.27.3.37.3.47.3.5 | Alarm indication signal (AIS) Client signal fail (CSF) Locked signal (Lock report) Delay measurement | <u>4720</u> <u>4720</u> <u>4720</u> <u>4721</u> <u>4821</u> |
| | | 7.3.27.3.37.3.47.3.57.3.6 | Alarm indication signal (AIS) Client signal fail (CSF) Locked signal (Lock report) Delay measurement Loss measurement | <u>4720</u> <u>4720</u> <u>4720</u> <u>4721</u> <u>4821</u> <u>4821</u> |
| | 7.4 | 7.3.2 7.3.3 7.3.4 7.3.5 7.3.6 7.3.7 7.3.8 | Alarm indication signal (AIS) Client signal fail (CSF) Locked signal (Lock report) Delay measurement Loss measurement Diagnostic test | $ \underbrace{4720}_{4720} \\ \underbrace{4720}_{4720} \\ \underbrace{4721}_{4821} \\ \underbrace{4821}_{4821} \\ \underbrace{4821}_{4821} \\ \underbrace$ |
| 8 | | 7.3.2 7.3.3 7.3.4 7.3.5 7.3.6 7.3.7 7.3.8 UN | Alarm indication signal (AIS) Client signal fail (CSF) Locked signal (Lock report) Delay measurement Loss measurement Diagnostic test Route tracing | $ \begin{array}{r} \underline{4720} \\ \underline{4720} \\ \underline{4720} \\ \underline{4720} \\ \underline{4721} \\ \underline{4821} \\ 48$ |
| 8 | | 7.3.2 7.3.3 7.3.4 7.3.5 7.3.6 7.3.7 7.3.8 UN Model | Alarm indication signal (AIS) Client signal fail (CSF) Locked signal (Lock report) Delay measurement Loss measurement Diagnostic test Route tracing /L model files | $ \begin{array}{r} \underline{4720} \\ \underline{4720} \\ \underline{4720} \\ \underline{4720} \\ \underline{4721} \\ \underline{4821} \\ 48$ |
| 8 | Data | 7.3.2 7.3.3 7.3.4 7.3.5 7.3.6 7.3.7 7.3.8 UN Model YA | Alarm indication signal (AIS) Client signal fail (CSF) Locked signal (Lock report) Delay measurement Loss measurement Diagnostic test Route tracing /L model files s of MPLS-TP OAM | $ \begin{array}{r} \underline{4720} \\ \underline{4720} \\ \underline{4720} \\ \underline{4720} \\ \underline{4721} \\ \underline{4821} \\ 48$ |

Recommendation ITU-T G.8152.1

OAM Information/Data Models for MPLS-TP Network Element

Summary

Keywords

MPLS-TP, OAM, Protocol-Neutral, Transport Resource, Information Model, UML, Data Model, YANG

1 Scope

This Recommendation will specify the OAM information models and data models for MPLS-TP transport Network Element (NE) to support specific interface protocols and specific management and control functions. The information models will be interface protocol neutral and will be derived through pruning and refactoring from the G.7711 core information model and G.8152 foundation MPLS-TP NE information model. The data models will be interface protocol specific and will be translated from these information models. The specific interface protocols considered include, but not limited to, NETCONF/YANG. The specific management and control functions covered by this Recommendation are the G.8113.1 specific OAM functions.

The eventual YANG modules of this Recommendation are aimed to be compatible with and when necessary extend the relevant base generic YANG modules from the IETF for the G.8113.1 OAM functionality.

2 References

The following ITU-T Recommendations and other references contain provisions which, through reference in this text, constitute provisions of this Recommendation. At the time of publication, the editions indicated were valid. All Recommendations and other references are subject to revision; users of this Recommendation are therefore encouraged to investigate the possibility of applying the most recent edition of the Recommendations and other references listed below. A list of the currently valid ITU-T Recommendations is regularly published. The reference to a document within this Recommendation does not give it, as a stand-alone document, the status of a Recommendation.

[ITU-T G.7711] Recommendation ITU-T G.7711/Y.1702 (3/2018), *Generic protocol-neutral information model for transport resources*.

| [ITU-T G.8113.1] | Recommendation ITU-T G.8113.1/Y.1372.1 (8/2015), Operations, administration and maintenance mechanisms for MPLS-TP in packet transport networks. |
|--------------------|---|
| [ITU-T G.8113.2] | Recommendation ITU-T-G.8113.2/Y.1372.2 (11/2015), Operations, administration and maintenance mechanisms for MPLS-TP in packet transport networks using the tools for MPLS. |
| [ITU-T G.8121] | Recommendation ITU-T G.8121/Y.1381 (11/2018), Characteristics of MPLS-TP equipment functional blocks. |
| [ITU-T G.8121.1] | Recommendation ITU-T G.8121.1/Y.1381.1 (11/2018), Characteristics of MPLS-TP equipment functional blocks supporting ITU-T G.8113.1/Y.1372.1 OAM mechanisms. |
| [ITU-T G.8151] | Recommendation ITU-T G.8151/Y.1374 (10/2018), Management aspects of the MPLS-TP network element. |
| [ITU-T G.8152] | Recommendation ITU-T G.8152/Y.1735 (10/2018), Protocol-neutral management information model for the MPLS-TP network element. |
| [mpls-tp-oam-yang] | draft-zhang-mpls-tp-yang-oam-05 (10/2017), YANG Data Model for MPLS-TP Operations, Administration, and Maintenance (OAM). <editor note: By the time of consenting G.8152.1 if this Internet Draft has been progressed to RFC, this reference will be replaced by the RFC reference. Otherwise, this Internet Draft reference will become an entry in the Bibliography at the end of the Recommendation.></editor |
| [IETF RFC 5860] | IETF RFC5860 (05/2010), Requirements for Operations, Administration, and Maintenance (OAM) in MPLS Transport Networks. |
| [IETF RFC 6371] | IETF RFC6371 (09/2011), Operations, Administration, and Maintenance Framework For MPLS-Based Transport Networks. |

3 Definitions

3.1 Terms defined elsewhere

This Recommendation uses the following terms defined elsewhere:

<Editor Note: Details are to be provided. >

- **3.1.1 maintenance entity (ME)**: [ITU-T G.8001]
- 3.1.2 maintenance entity group (MEG): [ITU-T G.8001]
- 3.1.3 maintenance entity group end point (MEP) compound source function: [ITU-T G.8001]
- 3.1.4 maintenance entity group intermediate point (MIP) compound function: [ITU-T G.8001]
- **3.1.5 on-demand monitoring**: [ITU-T G.8001]
- **3.1.6 proactive monitoring**: [ITU-T G.8001]

3.2 Terms defined in this Recommendation

This Recommendation defines the following terms:

<Editor Note: Details are to be provided. >

3.2.1 <Term 1>: <definition>.

<Editor Note: Details are to be provided. >

4 Abbreviations and acronyms

<Editor Note: modified this clause based on clause 6 modificationDetails are to be provided. >

This Recommendation uses the following abbreviations and acronyms:

- 1DM One-way Delay Measurement
- 1DMo On-demand one-way Delay Measurement
- 1DMp Proactive one-way Delay Measurement
- TH One-way Throughput Test
- AIS Alarm Indication Signal
- APS Automatic Protection Switching
- CCM Continuity Check Message
- CD Current Data
- CORBA Common Object Request Broker Architecture
- CTP Connection Termination Point
- CW Control Word

DEG Degraded

- DM Delay Measurement
- DMo On-demand Delay Measurement
- DMp Proactive Delay Measurement
- DMM Delay Measurement Message
- DMR Delay Measurement Reply
- DT Diagnostic Test
- DP Data Plane
- ECC Embedded Communication Channel

SG15-TD486R1/WP3

- EMS Element Management System
- ETH Ethernet MAC layer network
- G-ACh Generic Associated Channel
- GAL Generic Associated Channel (G-ACh) Label
- GFP Generic Framing Procedure
- HD History Data
- IDL Interface Definition Language
- LCK Locked
- LM Loss Measurement
- LMo On-demand Loss Measurement
- LMp Proactive Loss Measurement
- LMM Loss Measurement Message
- LMR Loss Measurement Reply
- LOC Loss of Continuity
- LSP Label Switched Path
- LT Link Trace
- MAC Medium Access Control
- MCC Management Communication Channel
- ME Maintenance Entity
- MEG Maintenance Entity Group
- MEP Maintenance entity group End Point
- MI Management Information
- MIB Management Information Base
- MIP Maintenance entity group Intermediate Point
- MPLS Multi-Protocol Label Switching
- MPLS-TP Multi-Protocol Label Switching Transport Profile
- MT Multi-Protocol Label Switching Transport Profile
- MTD MPLS-TP Diagnostic function
- MTDi MPLS-TP Diagnostic function within MTx MIP
- MTS MPLS-TP Section

| NC | Network Connection |
|----------------|---|
| NCM- | Network Connection Monitoring |
| NE | Network Element |
| OAM | Operation, Administration and Maintenance |
| PDU | Protocal Data Unit |
| PHB | Per Hop Behaviour |
| PM | Performance Monitoring |
| PW | Pseudowire |
| PRI | -Priority |
| PSC | PHB Scheduling Class |
| QoS | Quality of Service |
| RDI | Remote Defect Indication |
| RT | Route Trace |
| SCC | Signalling Communication Channel |
| SCC Ty | rpe Signalling Communication Channel Type |
| SES | Severely Errored Second |
| Sk | Sink |
| SLA | Service Level Agreement |
| SL | Synthetic Loss Measurement |
| SLp | Proactive Synthetic Loss Measurement |
| SLo | On-demand Synthetic Loss Measurement |
| SN | Sub-Network |
| SNC | Sub-Network Connection |
| SNCP | Sub-Network Connection Protection |
| SNMP | Simple Network Management Protocol |
| So | Source |
| SQ | Sequence |
| TC | Traffic Class |
| TCM | Tandem Connection Monitoring |
| TCS | Traffic Conditioning and Shaping |

- TH Throughput
- TST Test
- TMN Telecommunications Management Network
- TP Termination Point
- TSNUM Tributary Slot Number
- TT Trail Termination
- TTL Time-To-Live
- TTP Trail Termination Point
- UAS Unavailable Second
- UML Unified Modelling Language
- YANG Yet Another New Generation

5 Conventions

5.1 Information modeling conventions

See clause 5.1 of [ITU-T G.7711].

5.1.1 UML modelling conventions

See clause 5.1 of [ITU-T G.7711].

5.1.2 Model Artefact Lifecycle Stereotypes conventions

See clause 5.2 of [ITU-T G.7711].

5.1.3 Forwarding entity terminology conventions

See clause 5.3 of [ITU-T G.7711].

5.1.4 Conditional package conventions

See clause 5.4 of [ITU-T G.7711].

5.1.5 Pictorial diagram conventions

See clause 5.5 of [ITU-T G.7711].

5.2 Equipment function conventions

5.2.1 Maintenance entity group end point (MEP) [ITU-T G.8121]

See clause 5.2.1 of [ITU-T G.8152].

5.2.2 Maintenance entity group intermediate point (MIP) [ITU-T G.8121]

See clause 5.2.2 of [ITU-T G.8152].

5.2.3 MEPs and MIPs along a Maintenance Entity

See clause 5.2.3 of [ITU-T G.8152].

5.3 Color Conventions

See clause 5.3 of [ITU-T G.8152].

6 Functions of MPLS-TP OAM

<Editor Note: Also look at clauses 7.1 and 7.2 of G.8152.>

<Briefly describe the function and point to G.8121, and G.8121.1 and G.8113.1 for the OAM PDU formate and processes of the MPLS-TP OAM function.>

The specific management and control functions covered by this Recommendation are the [ITU-T G.8113.1] specific OAM functions. The OAM functions and the OpCodes in [ITU-T G.8113.1] are listed in the Table 7-1 and Table 8-2 of [ITU-T G.8113.1]. The OAM functions of [ITU-T G.8113.1], corresponding OpCode, OAM PDU type and the relevance with MEP and MIP are summarised in Table 6-1.

| OpCode value | OAM PDU type | OAM application (Refer to [RFC 5860]) | OpCode relevance for MEPs/MIPs (Refer to [ITU-T G.8113.1]) |
|-----------------|-----------------|--|---|
| + | CCM | Continuity check Message Proactive CC (Continuity check), Proactive CV (Connectivity verification), Proactive RDI (Remote defect indication), Proactive packet LM (Loss measurement) | MEPs |
| 3 | LBM | <i>Loopback (Unicast & Multicast) Message</i> On demand bidirectional CV Bidirectional in service or out of service DT Route tracing (RT) | MEPs and MIPs (connectivity verification) |
| 2 | LBR | <i>Loopback (Unicast & Multicast) Reply</i> On demand bidirectional CV Bidirectional in service or out of service DT Route tracing (RT) | MEPs and MIPs (connectivity verification) |
| 33 | AIS | Alarm indication signal (AIS) Alarm reporting | MEPs |
| 35 | LCK | Locked signal Lock reporting | MEPs |
| 37 | TST | <i>Test,</i> Unidirectional in service or out of service Diagnostic Test | MEPs |
| 39 | APS | Automatic protection switching | Outside the scope of |

Table 6-1 MPLS-TP OAM PDU types and applications

| SG15-TD486R1 | /\//D3 |
|--------------|--------|
| 2012-1040001 | / ** 5 |

| | | | [ITU-T G.8113.1] |
|---------------|----------------|---|-----------------------------|
| 43 | LMM | Loss measurement message | MEPs |
| | | On-demand and proactive packet Loss Measurement | |
| 42 | LMR | Loss measurement reply | MEPs |
| | | On-demand and proactive packet Loss Measurement | |
| 45 | 1DM | One-way delay measurement | MEPs |
| | | On demand and | |
| | | proactive packet one way Delay Mesurement | |
| 47 | DMM | Delay measurement message | MEPs |
| | | On demand and proactive packet two way Delay | |
| | | Measurement | |
| 46 | DMR | Delay measurement reply | MEPs |
| | | On demand and proactive packet two-way Delay | |
| | | Measurement | |
| 49 | EXM | Experimental Message | Outside the scope of |
| | | | [ITU-T G.8113.1] |
| 48 | EXR | Experimental Reply | Outside the scope of |
| | | | [ITU-T G.8113.1] |
| 51 | VSM | Vendor-specific Message | Outside the scope of |
| | | | [ITU-T G.8113.1] |
| 50 | VSR | Vendor specific Reply | Outside the scope of |
| | | | [ITU-T G.8113.1] |
| 52 | CSF | Client signal fail | MEPs |
| | | Client failure indication (CFI) | |

6.1 Continuity check and connectivity verification

<Editor Note: Details are to be provided. >

The source (So) MEP sends continuity check/connectivity verification (CC/CV) OAM packets periodically at the configured rate, Then the sink (Sk) MEP monitors the arrival of these CC/CV OAM packets at the configured rate and detects the defect of loss of continuity (LOC).The transmission periods are as followed tabel 6-2.

| Flags[3:1] | Period value | Comments |
|----------------|--------------------|------------------------------|
| 000 | Invalid value | Invalid value for CCM PDUs |
| 001 | 3.33 ms | 300 frames per second |
| 010 | 10 ms | 100 frames per second |
| 011 | 100 ms | 10 frames per second |
| 100 | 1 s | 1 frame per second |
| 101 | 10 s | 6 frames per minute |
| 110 | 1 min | 1 frame per minute |
| 111 | 10 min | 6 frames per hour |

Table 6-2 - CCM Period values

For fault management, there are include proactive CC/CV and on demand CV.Procative CC/CV function can detect the defects include Mismerge (MMG),Unexpected MEP (UNM) and Unexpected periodicity (UNP).On demand CV can be used to check either the entire MEG (end-to-end) or just between an MEP and a specific MIP.

6.2 Remote defect indication

< Editor Note: Details are to be provided. >

Remote defect indication (RDI) is an indicator which can be used by a MEP to communicate to its peer MEPs. When an MEP detects a signal fail condition, it sends an RDI to its peer MEPs. An RDI is used only when proactive CC/CV bidirectional transmission is enabled.

6.3 Alarm indication

< Editor Note: Details are to be provided. >

The alarm indication (AI) function is used to suppress alarms following detection of defect conditions at the server (sub-) layer. When a server MEP detects signal fail, it sets a flag that results in generation of OAM packets with alarm indication signal (AIS) information that are forwarded in the downstream direction to the sink MEP in the client (sub-)layer, which ensures that its MEG level corresponds to its own MEG level and allows the suppression of secondary alarms (LOC, etc.) in the client (sub-)layer.Transmission of frames with AI information can be enabled or disabled on a server MEP and an AIS transmission period of 1 second is recommended.

6.4 Locked signal

<Editor Note: Details are to be provided. >

The locked signal (LCK) function is used to communicate to the client (sub-)layer MEPs the administrative locking of a server (sub-)layer MEP and consequential interruption of data traffic

forwarding in the client (sub-)layer. A server (sub-)layer MEP, when administratively locked, transmits LCK frames in a direction opposite to its peer client (sub-)layer MEP(s). if client (sub-)layer MEP no LCK frames are received within an interval of 3.5 times the LCK transmission period indicated in the LCK frames received before, the client (sub-)layer MEP clears the LCK condition.

6.5 Client signal fail

< Editor Note: Details are to be provided. >

The Client signal fail(CSF) function is used to process client defects and propagate a client signal defect to the associated remote MEPs using OAM packets. This function is usually used when the client of the MPLS TP trail does not support a native defect/alarm indication mechanism.

6.6 Connectivity verification

< Editor Note: Details are to be provided. >

6.7 Loss measurement

The loss measurement (LM) function is used to measure packet loss on a connection. The LM has two kinds of applications. One is the proactive LM which is for performance monitoring purposes, It is performed continuously and its result is used to verify the performance of the connection against the service level agreement (SLA). The other is the on-demand LM which is for maintenance purposes, It is performed during a configured specific time interval and its result can be used for diagnosis and analysis.

The LM function can be performed by two methods: Single ended LM and Dual ended LM .

6.7.1 Single-ended Loss measurement

< Editor Note: Details are to be provided. >

Single-ended LM is used as on-demand OAM that a source MEP sends frames with LM request information to its peer sink MEP and receives frames with LM reply information from its peer sink MEP to carry out loss measurements. The PDU used for single-ended LM request is LMM.

6.7.2 Dual-ended Loss measurement

< Editor Note: Details are to be provided. >

Dual ended LM is used as proactive OAM that each MEP sends periodic dual ended frames with LM information to its peer MEP in a point to point ME to facilitate frame loss measurements at the peer MEP. Each MEP terminates the dual-ended frames with LM information and makes the near-end and far-end loss measurements. The PDU used for dual-ended LM information is CCM.

6.8 Delay measurement

The delay measurement (DM) function is used to measure packet delay (PD) and packet delay variation (PDV) on a connection. The DM has two kinds of applications. One is the proactive DM which is for performance monitoring purposes, It is performed continuously and its result is used to verify the performance of the connection against the service level agreement (SLA). The other is the on-demand DM which is for maintenance purposes, It is performed during a configured specific time interval and its result can be used for diagnosis and analysis.

The DM function can be performed by two methods: one way DM and two way DM .If one way DM is used to measure packet delay (PD), the clocks between the two MEPs should be synchronized.

6.8.1 one-way Delay measurement

< Editor Note: Details are to be provided. >

A source MEP sends a frame with one-way DM information to its peer sink MEP in a point to-point ME to facilitate one-way frame delay and/or one-way frame delay variation measurements at the peer sink MEP. The one-way delay measurement (1DM) PDU is defined in [ITU-T G.8013].

6.8.2 two-way Delay measurement

<Editor Note: Details are to be provided. >

A source MEP sends frames with delay measurement message(DMM) to its peer sink MEP and receives frames with DM reply(DMR) information from its peer sink MEP to carry out two-way frame delay and two-way frame delay variation measurements. The DMM/DMR PDUs are defined in [ITU T G.8013].

6.9 Diagnostic test

The diagnostic test(TST) function allows performing on demand in service or out of service one-way diagnostic tests between a pair of peer MEPs in point-to-point MPLS-TP connections. This includes verifying bandwidth throughput, detecting bit errors, etc.

The TST PDU format is defined in detail in clause 9.9 of [ITU-T G.8013].

6.9.1 Out-of-service test

< Editor Note: Details are to be provided. >

An out-of-service TST function disrupts the client data traffic in the diagnosed ME. The MEP configured for the out-of-service test transmits LCK packets, in the immediate client (sub-) layer. With the out-of-service test, the transmitter MEP generates LCK frames at the immediate client MEG level in the same direction where TST frames are transmitted and the receiving MEP also generates LCK frames at the client MEG level in the direction in which the TST frames are received.

6.9.2 In-service test

< Editor Note: Details are to be provided. >

An in-service TST function doesn't disrupt the client data traffic and the packets with TST information are transmitted in a limited part of the service bandwidth. The periodicity for packets with TST information is pre-determined.

6.10 Route tracing

< Editor Note: Details are to be provided. >

The specific functions covered by this recommendation are OAM functions of [ITU-T G.8121],[ITU-T G.8121.1] and [ITU-T G.8113.1]. The OAM capability support is listed in followed table 6-1. The third Column is used to describe the OAM functions involved in which object instances.

| | OAM function [ITU-T G.8113.1] | | OAM mechanism [ITU-T G.8121] and [ITU-T G.8121.1] | <u>Involved Object</u> <u>Instances</u> |
|---|----------------------------------|---|---|--|
| Proactive performance measurement (PM) | Loss measurement (LM) | Direct Near-end Loss & Far end Loss | <u>CCM (Dual-ended)</u> <u>8.8.4/G.8121</u> <u>8.8.1/G.8121.1</u> <u>8.2.1/G.8113.1</u> | Both the A-end MEP and Z-end MEP |
| | | Direct Near-end Loss & Far-end Loss | LM (Single-ended) 8.8.4/G.8121 8.8.4/G.8121.1 8.2.6/G.8113.1 | Single MEP |
| | | Synthetic Near-end Loss Synthetic Near-end Loss & Far-end Loss | <u> (FFS)</u> <u> (FFS)</u> | |
| | Delay measurement | <u>1-way near-end</u> <u>delay</u> | <u>1DM (dual-ended)</u> <u>8.8.6/G.8121</u> <u>8.8.6/G.8121.1</u> <u>8.2.7/G.8113.1</u> | Both the A-end MEP and Z-end MEP |
| | | 2-way delay, 1-way near-end delay 1-way far-end delay | <u>DM (single-ended)</u> <u>8.8.6/G.8121</u> <u>8.8.6/G.8121.1</u> <u>8.2.8/G.8113.1</u> | Single MEP |
| On-demand performance measurement (PM) | Loss measurement | Direct Near-end Loss & Far-end Loss | LM (single-ended) 8.8.5/G.8121 8.8.5/G.8121.1 8.2.6/G.8113.1 | Single MEP |

Table 6-1 – OAM capability support

Consolidation of Tables 7-1/G.8152, 7-1/G.8113.1,

| | | Synthetic Near-end | <u> (FFS)</u> | |
|-----------------|--------------------------------|---|-----------------------------------|-------------------------|
| | | Loss | | |
| | | Synthetic | <u> (FFS)</u> | |
| | | Near-end Loss & | | |
| | | Far-end Loss | | |
| | Delay measurement | 1-way near-end | 1DM (dual-ended) | Both the A-end MEP and |
| | | delay | 8.8.7/G.8121 | Z-end MEP |
| | | | 8.8.7/G.8121.1 | |
| | | | 8.2.7/G.8113.1 | |
| | | | | |
| | | • 1 | DM (single-ended) | Single MED |
| | | ● <u>1-way near-end</u> delay , | <u>8.8.7/G.8121</u> | Single MEP |
| | | • 1-way far-end | <u>8.8.7/G.8121.1</u> | |
| | | <u>delay</u> , | | |
| | | • 2-way delay | <u>8.2.8/G.8113.1</u> | |
| | | | | |
| | <u>Throughput</u> | <u>1-way throughput</u> | TST (dual-ended) | Both the A-end MEP and |
| | | test (1TH) | <u>8.8.8/G.8121,</u> | Z-end MEP |
| | | | <u>8.8.8/G.8121.1</u> | |
| | | | <u>8.2.5/G.8113.1</u> | |
| Proactive fault | Continuity check and con | nectivity verification | | Gen: A-end MEP of the |
| management | <u>(CC/CV)</u> | | <u>CCM</u> | LSP (or PW or TCM or |
| <u>(FM)</u> | | | <u>8.8.1/G.8121.1</u> | Section) to Z-end MEP |
| | | | 8.2.1/G.8113.1) | |
| | | | | Rec: Z-end MEP |
| | Remote defect indication (RDI) | | RDI bit of CCM 8.8.2/ | Gen: Z-end MEP of the |
| | | | <u>G.8121.1</u> | LSP (or PW or TCM or |
| | | | <u>8.2.1/G.8113.1</u>) | Section) to A-end MEP |
| | | | | |
| | | | | Rec: A-end MEP |
| | Alarm indication signal (A | <u>AIS)</u> | AIS | Gen: Intermediate TP of |
| | | | 8.6.2 & 8.8.10/G.8121, | the LSP (or PW or TCM) |
| | | | <u>8.6.2 &</u> | to downstream |
| | | | 8.8.10/G.8121.1,8.2.3/G.8 | |
| | | | <u>113.1</u> | Rec: Downstream MEP |
| | Locked signal (Lock repo | <u>rt) (LCK)</u> | LCK | Gen: Intermediate TP of |
| | | | <u>8.6.3 & 8.8.10/G.8121,</u> | the LSP (or PW or TCM) |
| | | | 8.6.3 & 8.8.10/G.8121.1, | to both up/down stream |
| | | | 8.2.4/G.8113.1 | |
| | | | | Rec: Downstream MEP |
| | | | | Rec: Upstream MEP |
| | Client Signal Failure (CS | <u>F)</u> | CSF | Gen: A-end MEP to |
| | | | <u>8.7.3/G.8121</u> | Z-end MEP |
| | | | 8.7.3/G.8121.1 | |
| | | | <u>8.2.9/G.8113.1</u> | Rec: Z-end MEP |
| On-demand | Connectivity verification | (<u>CV</u>) | Ż | Gen: A-end MEP of the |
| fault | | | LB | LSP (or PW or TCM or |
| management | | | <u>8.8.3/G.8121</u> | Section) to Z-end MEP |
| | | | | l |

SG15-TD486R1/WP3

| <u>(FM)</u> | | <u>8.8.3/G.8121.1</u> | |
|-------------------------------|--|-------------------------|------------------------------|
| | | <u>8.2.2/G.8113.1</u> | Rec: Z-end MEP or |
| | | | Intermediate MIP |
| | Lock instruction (LKI) – Out of scope of <u>G.8152.1</u> | | 2 |
| | Route Tracing (RT) – For further study | <u>RT</u> | For further study |
| | | <u>8.8.9/G.8121</u> | |
| | | <u>8.8.9/G.8121.1</u> | |
| | | <u>7.2.1.3/G.8113.1</u> | |
| | Diagnostic Test (DT) | LB (bidirectional) | Gen: A-end MEP of the |
| | | <u>-/G.8121</u> | LSP (or PW or TCM or |
| | | <u>8.8.3/G.8121.1</u> | Section) to Z-end MEP |
| | | <u>8.2.2/G.8113.1</u> | |
| | | | Rec: Z-end MEP and |
| | | TST (unidirectional) | Respond back to A-end MEP |
| | | <u>-/G.8121</u> | |
| | | 8.8.8/G.8121.1 | |
| | | <u>8.2.5/G.8113.1</u> | |
| OAM for other applications | Automatic protection switching (APS) – Out of scope of G.8152.1 | | - |
| | Management communication channel (MCC)/ | | |
| | Signalling communication channel (SCC) – Out of scope of G.8152.1 | | - |

In table 6-1, there are five types of MPLS-TP OAM, include proactive OAM for performance measurement, on-demand OAM for performance measurement, proactive OAM for fault management and on-demand OAM for fault management and OAM for other applications. The functions of OAM for other applications are out of scope of G.8152.1. All these MPLS-TP OAM functions are applicable to MPLS-TP sections, label switched paths (LSPs) and pseudowires (PWs).

6.1 Proactive OAM for performance measurement

The proactive OAM for performance measurement is used to performance monitoring purposes. There are two types of functions in table 6-1: proactive loss measurement and proactive delay measurement.

6.1.1 Proactive loss measurement (LM)

The proactive loss measurement (LM) function is used to measure packet loss on a connection for performance-monitoring purposes. It is performed continuously and its result is used to verify the performance of the connection against the service level agreement (SLA). This function can be performed by two methods: dual-ended proactive LM by CCM and single-ended proactive LM by LMM/LMR. The CCM process for dual-ended proactive LM is defined in clause 8.8.4 of [ITU-T G.8121] and 8.8.1 of [ITU-T G.8121.1]. This process calculates the number of transmitted and lost packets per second. The LMM/LMR process for single-ended LM is defined in clause 8.8.4 of [ITU-T G.8121.1]. This process counts the number of transmitted and received packets.

6.1.2 Proactive delay measurement

The proactive delay measurement is used to measure packet delay (PD) and packet delay variation (PDV) on a connection for performance-monitoring purposes. It is performed continuously and its result is used to verify the performance of the connection against the service level agreement (SLA).

This function can be performed by two methods: single-ended DM by DMM/DMR and dual-ended DM by 1DM. The DMM/DMR process for single-ended proactive DM is defined in clause 8.8.6.3-8.8.6.6 of [ITU-T G.8121.1]. A source MEP sends frames with delay measurement message(DMM) to its peer sink MEP and receives frames with DM reply(DMR) information from its peer sink MEP to carry out two-way frame delay and two-way frame delay variation measurements. The 1DM process for dual-ended proactive DM is defined in clause 8.8.6 of [ITU-T G.8121.1]. A source MEP sends frames with 1DM packet to its peer sink MEP and sink MEP enables 1DM to calculate one-way frame delay and one-way frame delay variation. This method needs the clocks between the two MEPs should be synchronized.

6.2 On-demand for performance measurement

The on-demand OAM for performance measurement is used to maintenance purposes. It is performed during a configured specific time interval and its result can be used for diagnosis and analysis. There are three types of functions —in table 6-1: on-demand loss measurement, on-demand delay measurement and throughput measurement.

6.2.1 On-demand loss measurement

The On-demand loss measurement is is used to measure packet loss—for direct near-end and far-end. This function commonly —be performed by the method of single-ended on demand LM with LMM/LMR. The LMM/LMR process for single-ended LM is defined in clause 8.8.5 of [ITU-T G.8121]&[ITU-T G.8121.1] and OAM PDU formates formats is defined in clause 8.2.6 of [ITU-T G.8113.1].

6.2.2 On-demand delay measurement

The on-demand delay measurement is used to measure packet delay for near-end and far-end. This function can be performed by two methods: single-ended DM by DMM/DMR and dual-ended DM by 1DM. The DMM/DMR process for single-ended proactive DM is defined in clause 8.8.7.3-8.8.7.6 of [ITU-T G.8121.1] and OAM PDU format is defined in clause 8.2.8 of [ITU-T G.8113.1]. A source MEP sends frames with delay measurement message (DMM) to its peer sink MEP and receives frames with DM reply (DMR) information from its peer sink MEP to carry out two-way frame delay and two-way frame delay variation measurements. The 1DM process for dual-ended proactive DM is defined in clause 8.8.7 of [ITU-T G.8121.1] and OAM PDU format is defined in clause 8.2.7 of [ITU-T G.8121.1] and S.8.7.7-8.8.7.10 of [ITU-T G.8121.1] and OAM PDU format is defined in clause 8.2.7 of [ITU-T G.8113.1]. A source MEP sends frames with 1DM packet to its peer sink MEP and sink MEP enables 1DM to calculate one-way frame delay and one-way frame delay variation. This method needs the clocks between the two MEPs should be synchronized.

6.2.3 Throughput measurement

Throughput measurement is a test function for measuring the rate of receiving packet percentage at sink MEP when source MEP sends OAM test packets at an increasing rate. This function can be performed by two methods: single-ended throughput and dual-ended throughput. This function commonly beis performed by the method of dual-ended throughput through TST (1TH). The TST(1TH) process for dual-ended throughput is defined in clause 8.8.8 of [ITU-T G.8121] and

8.8.8.2-8.8.5 of [ITU-T G.8121.1] and OAM PDU format is defined in clause 8.2.5 of [ITU-T G.8113.1].

6.3 Proactive fault management

The proactive OAM for fault measurement is used to fault management for monitoring purposes. In table 6-1, there are five types of functions: CC/CV, RDI, AIS, LCK, CSFand CSF.

6.3.1 Continuity check and connectivity verification (CC/CV)

The proactive Continuity check and connectivity verification (CC/CV) function is used to fault monitoring. The source (So) MEP sends continuity check/connectivity verification (CC/CV) OAM packets periodically at the configured rate. Then the sink (Sk) MEP monitors the arrival of these CC/CV OAM packets at the configured rate and detects the defect of loss of continuity (LOC). The CC/CV function is defined in clause 7.2.1.1.1 of [ITU-T G.8113.1] and OAM PDU format is defined in clause 8.2.1 of [ITU-T G.8113.1]. The CCM process is defined in clause 8.8.1.2-8.8.1.3 of [ITU-T G.8121.1].

6.3.2 Remote defect indication (RDI)

The proactive remote defect indication (RDI) is an indicator which can be used by a MEP to communicate to its peer MEPs. When a MEP detects a signal fail condition, it sends an RDI to its peer MEPs. An RDI is used only when proactive CC/CV bidirectional transmission is enabled. The RDI function is defined in clause 7.2.1.1.2 of [ITU-T G.8113.1] and OAM PDU format is defined in clause 8.2.1 of [ITU-T G.8113.1]. The CCM process for RDI is defined in clause 8.8.1.2-8.8.1.3 of [ITU-T G.8121.1].

6.3.3 Alarm indication signal (AIS)

The proactive alarm indication signal(AIS) function is used to suppress alarms from a server MEP to the downstream sink client MEP. The AIS function is defined in clause 7.2.1.1.3 of [ITU-T G.8113.1] and OAM PDU format is defined in clause 8.2.3 of [ITU-T G.8113.1]. The AIS process is defined in clause 8.6.2&8.8.10 of [ITU-T G.8121] and [ITU-T G.8121.1].

6.3.4 Locked signal (Lock report) (LCK)

The proactive locked signal (LCK) function is used to communicate to the client (sub-)layer MEPs the administrative locking of a server (sub-)layer MEP and consequential interruption of data traffic forwarding in the client (sub-)layer. The LCK function is defined in clause 7.2.1.1.4 of [ITU-T] G.8113.1] and OAM PDU format is defined in clause 8.2.4 of [ITU-T G.8113.1]. The LCK process is defined in clause 8.6.3&8.8.10 of [ITU-T G.8121] and [ITU-T G.8121.1].

6.3.5 Client signal failure (CSF)

The proactive client signal fail (CSF) function is used to process client defects and propagate a client signal defect to the associated remote MEPs using OAM packets. This function is usually used when the client of the MPLS-TP trail does not support a native defect/alarm indication mechanism. The CSF function is defined in clause 7.2.1.1.5 of [ITU-T G.8113.1] and OAM PDU format is defined in clause 8.2.9 of [ITU-T G.8113.1]. The CSF process is defined in clause 8.7.3 of [ITU-T G.8121] and [ITU-T G.8121.1].

SG15-TD486R1/WP3

6.4 On-demand fault management

The on-demand OAM for fault measurement is used to fault management for maintenance purposes. In table 6-1, there are six types of functions : CV, LKI, RT, DT. LKI is out of scope G.8152.1 and RT is for further study.

6.4.1 Connectivity verification (CV)

On-demand connectivity verification (CV) function is used to detect failures in the path for trouble-shooting purposes. It can be used to check in end-to-end MEG or just between an MEP and a specific MIP. This function is defined in clause 7.2.1.2.1 of [ITU-T G.8113.1] and OAM PDU format is defined in clause 8.2.1 of [ITU-T G.8113.1]. The CVM/CVR process is defined in clause 8.8.3 of [ITU-T G.8121] and [ITU-T G.8121.1].

6.4.2 Diagnostic test (DT)

The on-demand DT function is used to estimate fault location by sending OAM DT packets on one direction of the MEG, such as packet loss and bit errors estimation. DT can be performed by two methods: bidirectional loopback (LB) and unidirectional TST. LB procedure for DT is defined in clause 9.1.2 of [ITU-T G.8113.1] and its OAM PDU format is defined in clause 8.2.2 of [ITU-T G.8113.1]. TST process is defined in clause 8.8.8 of [ITU-T G.8121.1] and its OAM PDU format is defined in clause 8.2.5 of [ITU-T G.8113.1].

7 Information Model of MPLS-TP OAM

This clause contains the UML information model of the MPLS-TP OAM functions identified in Clause 6. This information model is derived through pruning and refactoring the Recommendation G.7711/Y.1702 core information model and Recommendation G.8152/Y.1375 foundation MPLS-TP NE information model.

<Editor Note: The scope of G.8152.1 is for supporting the G.8113.1 OAM functions and the G.8121 & G.8121.1 equipment behaviours. So what we need to do is to take the G.8152 information model as the base and prune out the G.8113.2 and G.8121.2 specific object classes and attributes and operations. >

In order to extract G.8113.1 OAM specific properties from G.8152, and to simplify the models of G.8152.1, a few Pacs are pruned & refactored from G.8152 models to specify the TerminationSpec and ConnectionPointAndAdapterSpec with G.8152 specific TTP and CTP, following G.8152's usage of G.7711 models.

The G.8152.1 UML models are pruned & re-factored from G.8152 UML models for retaining only G.8113.1 OAM attributes and operations. There are a few kinds of object classes:

a. OAM function Pacs:

They are re-factored from Mep, MT TTP and MT CTP of G.8152, see Table II-2 and Table II-3 of G.8152.1. These classes are used to manage oam functions defined in clause 6.

b. Measurement Job Pacs:

They are re-factored from measurement job classes of G.8152, see Figure 7-3. These classes are used to manage oam functions defined in clause 6.

c. Mep and Mip:

Because G.8113.1 OAM related properties are all pruned & refactored from G.8152 models, the Mep of G.8152 retains few attributes, such as megId and mepId. It is suggested that a MepG8152Dot1 object class pruned from Mep of G.8152 is used in G.8152.1 instead of Mep.

For Mip of G.8152.1 are the same with G.8152, because there's no attributes pruned or refactored from Mip.

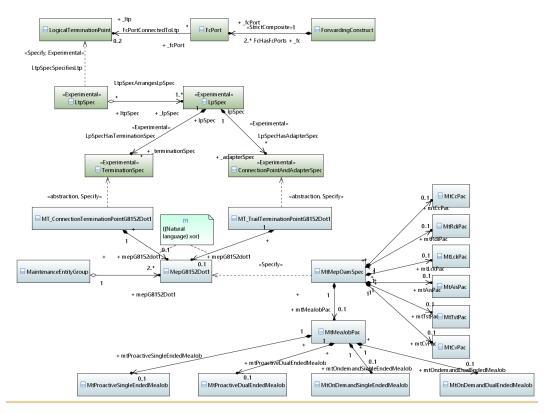


Figure 7-1 High-level Sketch of G.8152.1 Object Classes

From clause 7.1 to clause 7.4, the intent of all these clauses is to prune & refactor G.8113.1 OAM properties from G.8152 UML model.

7.1 Required Object Classes

To manage the carrier MPLS-TP OAM functions identified in Clause 6, the following object classes are required:

- MT_TrailTerminationPoint/Bidirectional/Sink/Source and the subordinate Pacs
- MT_ConnectionTerminationPoint/Bidirectional/Sink/Source and the subordinate Pacs
- Mep/ Bidirectional/Sink/Source
- Mip/ Bidirectional/Sink/Source
- MepControl

SG15-TD486R1/WP3

- MipControl
- OnDemandMeasurementJobControl
- OnDemandSingleEndedMeasuremnetJobControl
- OnDemandSingleEndedMeasuremnetJobControlSource
- OnDemandDualEndedMeasurementJobControlSink
- ProactiveMeasurementJobControl
- ProactiveDualEndedMeasurementJobControlSink
- ProactiveDualEndedMeasurementJobControlSource
- ProactiveSingleEndedMeasurementJobControlSink
- ProactiveSingleEndedMeasurementJobControlSource
- ProactiveSingleEndedMeasurementJobControlSinkG8113Dot1
- ProactiveSingleEndedMeasurementJobControlSourceG8113Dot1
- MT_CurrentData
- ProactiveDmCurrent/HistoryData
- ProactiveLmCurrentData/HistoryData
- Proactive1LmCurrentData/HistoryData
- Proactive1DmCurrentData/HistoryData
- ThresholdProfile

The concepts ME, MEG, MEP, and MIP are described in both of G.8113.1 and RFC6371. Note that the information model in G.8152 is an NE-view information model and therefore it doesn't explicitly model the ME and MEG, which are beyond the scope of an NE-view. Rather, the MEP object class has the attribute megId, which identifies the MEG that the MEP is belonging to, like the following Figure 7-1 depicts.

SG15-TD486R1/WP3

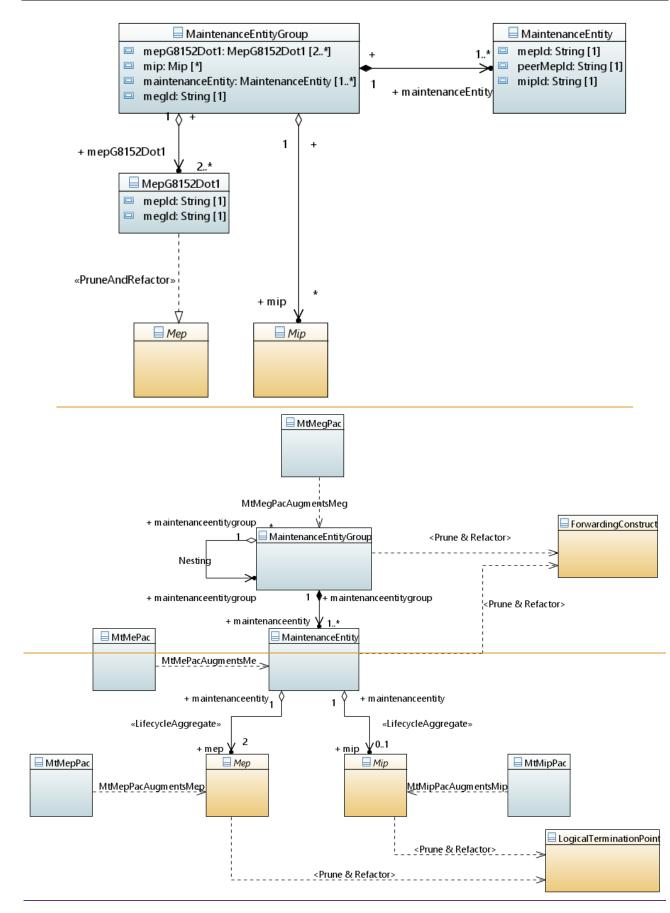


Figure 7-21 High-level MEG Class Diagram

- From the definition in G.8113.1, a MEP is the end point of a MEG rather than a ME, and a MIP is a point between the two MEPs within a MEG rather than a ME.ME prunes/refactors the core FC and then it is augmented/specified with MPLS TP specific Pac (MtMePac) for MPLS TP specific properties.
- From the definition in G.8113.1, a ME can be viewed as an association between two MEPsMEG prunes/refactors the core FC and then it is augmented with MPLS-TP specific Pac (MtMegPac) for MPLS-TP specific properties..
- A ME may contain zero or more MIP.<u>MEP prunes/refactors the core LTP, with</u>
 <u>LP=MPLS TP OAM (not MPLS TP, i.e., it is not the TP of the traffic LSP, but the TP of the</u>
 <u>OAM LSP that is co-routed with the monitored traffic LSP), and then it is</u>
 <u>augmented/specified with a MtMepPac for MPLS TP specific properties.</u>
- A MEG contain MEP and MIP instances, leaving ME only references of MEP and MIP.MIP prunes/refactors the core LTP, with LP=MPLS TP OAM (not MPLS TP, i.e., it is not the TP of the traffic LSP, but the TP of the OAM LSP that is co-routed with the monitored traffic LSP), and then it is augmented/specified with a MtMipPac for MPLS TP specific properties.
- An attribute 'mepId' is defined in MEP class of G.8152, it could identify the MEP instances. So a 'mepId' is a good candidate for referring to a MEP instance, two of which could represent an association between two MEPs.ME aggregates (instead of contains) with stereotype lifecycleAggregate Mep.
- <u>ME aggregates (instead of contains) with stereotype lifecycleAggregate Mip.</u>

The required object classes and their relationships are shown in Figure 7-1Figure 7-32.

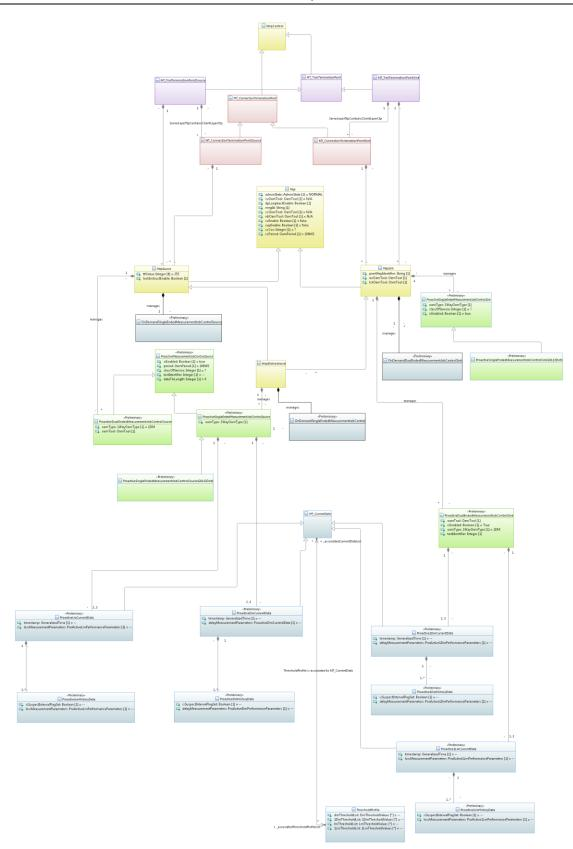


Figure 7-1<u>32</u> Required Object Classes for MPLS-TP OAM

7.2 Required attributes and operations

This section identifies which attributes and operations of the section 7.1 object classes should be pruned and which should remain.

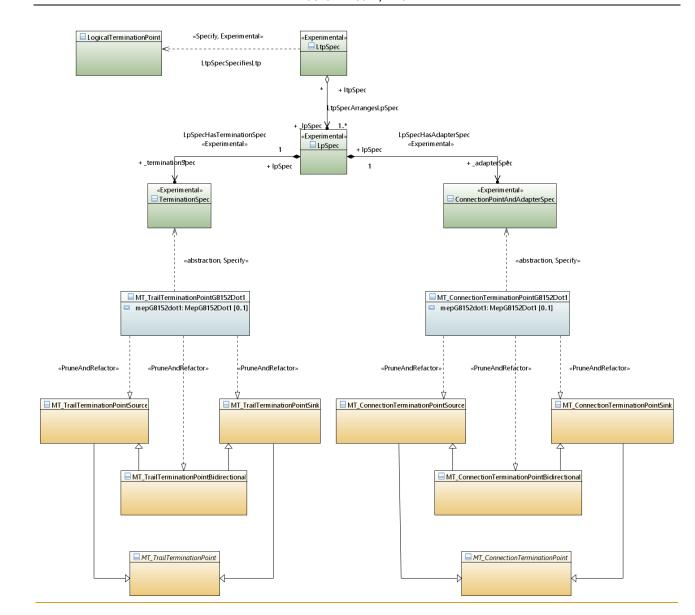
 \leq Editor Note: The Pacs defined in this clause should be consistent with the ones in Table 6-1. \geq

7.2.1 Termination points

The required object classes are pruned and refactored from the G.8152 information model, which augment the TerminationSpec and ConnectionPointAndAdapterSpec of LpSpec of G.7711 with the MPLS-TP TTP and CTP as shown in Figure 7-Figure 7-2.

The object classes MtTtpSoPac, MtTtpBiPac, MtTtpSiPac augment the TerminationSpec. And the object classes MtCtpSoPac, MtCtpBiPac, MtCtpSiPac augment the ConnectionPointAndAdapter Spec.

< Editor Note: The LSP interface yang model from IETF should be re-engineered into an UML models which these Pacs could be specified to. >



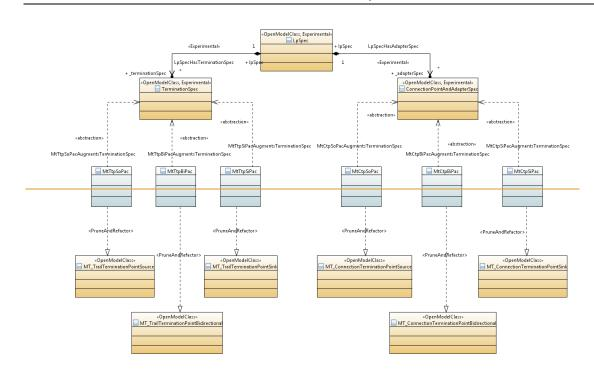


Figure 7-23 Termination Point augmentation and pruning/refactoring

- OAM related attributes of TTP and CTP are refactored into OAM function Pacs (showed in Figure 7-4), such as MtCcPac, MtAisPac or MtTstPac, and other attributes are pruned.
- <u>G.8152 MT Bi TTP and MT Bi CTP both have attributes _mepBidirectional and</u> <u>mipBidirectional in order to manage Mep and Mip. MT So TTP (CTP) and MT Si TTP</u> (CTP) do not have attributes refer to MepSource or MepSink. It is implicit that G.8152 only <u>support bidirectional MEP.</u>

Figure 7-3 provides a few Pacs to prune & refactor attributes from TTP and CTP object classes, and Table II-1 of appendix II has listed all attributes to be pruned & refactored in details. The pruning/refactoring of the attributes of Termination Point is listed in the Table $\underline{\mathbf{H}}_7$ 1.

< Editor Note: The pruning and refactoring of the attributes in the following Table II_{-7} -1 have not been reviewed yet. Any suggestions are invited. >

| Source artifact | To be pruned or moved to | Rationale |
|----------------------------------|-----------------------------|-----------|
| MT_TrailTerminationPointSource:: | moved to | |
| ttlValue | | |
| MT_TrailTerminationPointSink:: | | |
| ImTfMin | MtLmPac | |
| ImDegm | MtLmPac | |
| ImM | MtLmPac | |
| lmDegThr | MtLmPac | |

Table 7-1 Pruning/refactoring of TP AttributesMT TTP and CTP Pruning/Refactoring

| ΓΓ | | 1 1 | | |
|--|--|-------------------------------|--|--|
| currentProblemList | | | | |
| MT_TrailTerminationPointBidirectional:: | | | | |
| <u>_sccTp</u> | | | | |
| _mccTp | | | | |
| _mtConnectionTerminationPointBidirectional | | | | |
| _mepBidirectional | | | | |
| _ethConnectionTerminationPoint | | | | |
| MT_ConnectionTerminationPointSource:: | | | | |
| phb2TcMapping | | | | |
| qosEncodingMode | | | | |
| apsOamCos | | | | |
| MT_ConnectionTerminationPointSink:: | | | | |
| tc2PhbMapping | | | | |
| qosEncodingMode | | | | |
| lekOamTool | MtLckPac | | | |
| lckPeriod | MtLckPac | | | |
| lckCoS | MtLckPac | | | |
| aisOamTool | MtAisPac | | | |
| aisPeriod | MtAisPac | | | |
| aisCoS | MtAisPac | | | |
| MT_ConnectionTerminationPointBidirectional:: | | | | |
| _mepBidirectional | | | | |
| _mipBidirectional | | | | |
| Source artifact | To be pruned or moved to | Rationale | | |
| Inherited by MT_ConnectionTerminatio | Inherited by MT_ConnectionTerminationPoint/Sink/Source/Bidirectional | | | |
| Address::address | Pruned | Not needed. | | |
| G8152LocalClass::localIdList | Pruned | Not needed. | | |
| LocalClass::localId | <u>Retained</u> | For identifying the instance. | | |
| G8152LayerProtocol::layerProtocolName | pruned | Not needed. | | |
| G8152LayerProtocol::_lpSpec | pruned | No Spec is needed so far. | | |
| G8152LayerProtocol::configuredClientCapacity | pruned | Not needed. This attribute is | | |

| | | from the core model | |
|--|-------------------|---|--|
| | | LayerProtocol. The client LTP association should provide all necessary detail hence this attribute is questionable, even | |
| | | in the core model. | |
| G8152LayerProtocol::lpDirection | pruned | Not needed. Already have explicit Bi/Sink/Source object class instances (although in most case is Bidirectional), so no need for the attribute lpDirection (which is Bi/Si/So/UndefinedOrUnkno wn) | |
| G8152LayerProtocol::terminationState | pruned | Indicates whether the layer is terminated and if so how. For MT CTP, it is not terminated. | |
| State_Pac::lifecycleState | pruned | It can be inherited from the LTP. | |
| State_Pac::administrativeState | pruned | <u>It can be inherited from the</u> <u>LTP.</u> | |
| State_Pac::administrativeControl | pruned | <u>It can be inherited from the</u> <u>LTP.</u> | |
| State_Pac::operationalState | pruned | <u>It can be inherited from the</u> <u>LTP.</u> | |
| Extension::extension | retained | | |
| Label::label | retained | | |
| Name::name | retained | | |
| ClientLayerSpecificAdaptationMi_Pac::clientlayerspeci ficadaptationmi_pac | Pruned | Not needed. | |
| AdminState::adminState | retained | | |
| MT_ConnectionTerminationPointSink | | | |
| tc2PhbMapping | pruned | <u>Qos is out of scope of</u> <u>G.8152.1</u> | |

| <u>qosDecodingMode</u> | pruned | <u>Qos is out of scope of</u> <u>G.8152.1</u> | |
|--|------------------|---|--|
| IckOamTool | refactored: | MT CTP Sink Pac aggregates | |
| <u>lckOamTool:OamTool → move to G.8152.1 MtLckPac</u> | <u> </u> | (new extended composite) new MtLckSiPac, which has | |
| IckPeriod | refactored: | three attributes: lckOamTool:OamTool, | |
| <u>lckPeriod::LckAisPeriod-→-move to G.8152.1</u> <u>MtLckPac</u> | <u> </u> | IckPeriod::LckAisPeriod and IckCos::Integer | |
| lekCos | refactored: | | |
| <u>lckCos::Integer</u> →-move to G.8152.1 MtLckPac | <u> </u> | | |
| aisOamTool | refactored: | MT CTP Sink Pac aggregates | |
| aisOamTool:OamTool->-move to G.8152.1 MtAisPac | <u> </u> | (new extended composite) new MtAisSiPac, which has | |
| aisPeriod | refactored: | three attributes: aisOamTool:OamTool, | |
| aisPeriod:LekAisPeriod>-move to G.8152.1 MtAisPac | <u> </u> | aisPeriod::LckAisPeriod and aisCos::Integer | |
| aisCos | refactored: | | |
| aisCos:Integer->-move to G.8152.1 MtAisPac | <u> </u> | | |
| MT_ConnectionTermin | ationPointSource | <u>9</u> | |
| tc2PhbMapping | pruned | <u>Qos is out of scope of</u> <u>G.8152.1</u> | |
| <u>qosDecodingMode</u> | pruned | <u>Qos is out of scope of</u> <u>G.8152.1</u> | |
| apsOamCos | pruned | APS is out of scope of G.8152.1 | |
| | | | |
| | | | |
| MT_ConnectionTerminationPointBidirectional | | | |
| <u>mepBidirectional</u> | retained | | |
| <u>_mipBidirectional</u> | retained | | |
| | | | |

| Inherited by MT_TrailTerminationPoint/Sink/Source/Bidirectional | | | |
|---|-------------------|---|--|
| G8152LocalClass::localId | Retained | <u>For identifying the instance</u> | |
| G8152GlobalClass::localIdList | pruned | This is not needed | |
| G8152LocalClass::localIdList | pruned | This is not needed | |
| G8152GlobalClass::uuid | Retained | For identifying the instance | |
| G8152LayerProtocol::layerProtocolName | pruned | The object class already indicates it is MT TTP | |
| G8152LayerProtocol::_lpSpec | pruned | No Spec is needed so far. | |
| G8152LayerProtocol::configuredClientCapacity | pruned | Not needed. This attribute is from the core model LayerProtocol. The client LTP association should provide all necessary detail hence this attribute is questionable, even in the core model. | |
| G8152LayerProtocol::1pDirection | pruned | Not needed. Already have explicit Bi/Sink/Source object class instances (although in most case is Bidirectional), so no need for the attribute lpDirection (which is Bi/Si/So/UndefiedOrUnknow n). | |
| G8152LayerProtocol::terminationState | pruned | Not needed. MT TTP is terminated. | |
| Pacs::Tp_Pac::alarmStatus | Retained | Retained for MT TTP Sink | |
| Pacs::Tp_Pac::crossConnectionObjectPointer | pruned | Not needed | |
| Pacs::Tp_Pac::currentProblemList | retained | Retained for MT TTP Sink | |

SG15-TD486R1/WP3

| Pacs::Tp_Pac::alarmSeverityAssignmentProfilePointer | Retained | Retained for MT TTP Sink | |
|---|-------------------------------|--|--|
| Serverlayerspecificadaptationmi_pac | pruned | Not needed | |
| mt_connectionterminationpoint | retained | | |
| MT_TrailTerminati | onPointSink | | |
| <u>lmTfMin</u> <u>lmTfMin:Boolean-→-move to G.8152.1 MtLmPac</u> | refactored: <u>MtLmPac</u> | MT TTP Sink Pac aggregates (new extended composite) new MtLmSiPac, which has | |
| ImDegm ImDegm:Integer -> move to G.8152.1 MtLmPac | refactored: <u>MtLmPac</u> | <u>four attributes:</u> ImTfMin:Boolean ImDegm:Integer | |
| ImM ImM:Integer -> move to G.8152.1 MtLmPac | refactored: <u>MtLmPac</u> | lmM:Integer <u>lmDegThr:Integer</u> | |
| <u>ImDegThr</u> ImDegThr:Integer-→-move to G.8152.1 MtLmPac | refactored: <u>MtLmPac</u> | | |
| <u>currentProblemList</u> | retained | | |
| MT_TrailTerminatio | nPointSource | | |
| <u>ttlValue</u> | retained | | |
| | | | |
| | | | |
| MT_TrailTerminationPointBidirectional | | | |
| <u>-secTp</u> | pruned | Assume not in the scope of G.8152.1 | |
| <u>meeCtp</u> | pruned | Assume not in the scope of G.8152.1 | |
| Bidirectional | retained | | |
| <u>-ethConnectionTerminationPoint</u> | retained | | |

7.2.2 MEP attributes

The required object classes that supporting the MPLS-TP OAM functions for CC/CV, AIS, LCK, CSF, DM and LM are listed as following and shown in the <u>Figure 7-Figure 7-3</u>.

ProactiveSingleEndedMeaJob uses four proactive measurement job classes:

- a) ProactiveSingleEndedMeasurementJobControlSource
- b) ProactiveSingleEndedMeasurementJobControlSink
- c) ProactiveSingleEndedMeasurementJobControlSourceG8113Dot1
- d) ProactiveSingleEndedMeasurementJobControlSinkG8113Dot1

ProactiveDualEndedMeaJob uses two proactive measurement job classes:

- a) ProactiveDualEndedMeasurementJobControlSource
- b) ProactiveDualEndedMeasurementJobControlSink

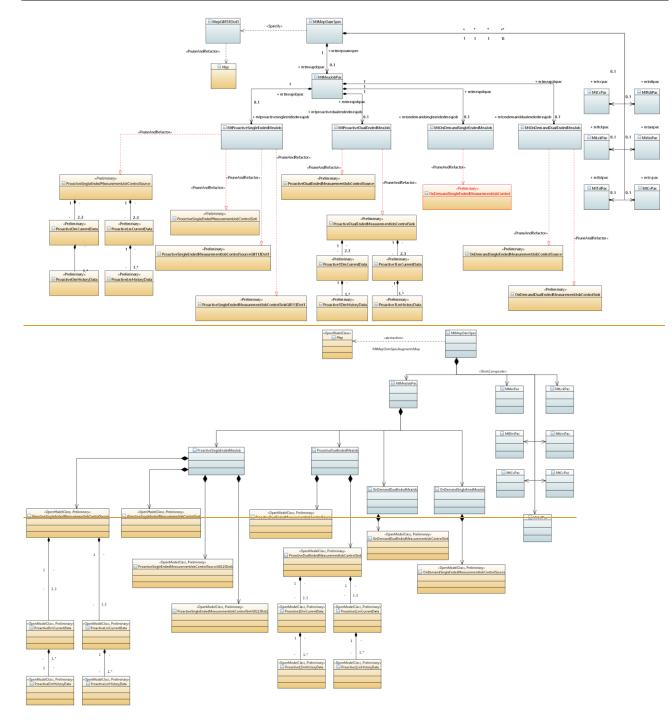
OnDemandSingleEndedMeaJob use one ondemand measurement job class:

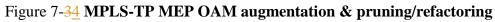
OnDemandSingleEndedMeasurementJobControlSource

OnDemandDualEndedMeaJob use one ondemand measurement job class:

OnDemandDualEndedMeasurementJobControlSink

MtAisPac, MtLckPac, MtDmPac, MtLmPac, MtCcPac, MtCvPac and MtCsfPac are used to package MPLS-TP OAM related attributes.





The pruning/refactoring of the attributes of MEP is listed in the Table II 7-2.

<Editor Note: The pruning and refactoring of the attributes in the following Table $\Pi_{\frac{2}{2}}$ have not been reviewed yet. The pruning and refactoring of MeasurementJob classes' attributes should be further provided. Any suggestions are invited. >

| Table 7-2 MIT MEET Classes Franing/Kelactoring | | | | |
|---|---------------|--|-----|---------------------------------|
| Source artifact | |) be prur r moved | | Rationale |
| ProactiveSingleEndedMeasurementJobControlSource | | | | |
| oamType | | | | |
| ProactiveSingleEndedMeasurementJobControlSink:: | | | | |
| oamType | | | | |
| classOfService | | | | |
| isEnabled | | | | |
| ProactiveDualEndedMeasurementJobControlSource:: | ÷ | | | |
| oamType | | | | |
| oamTool | ref | actor | | |
| ProactiveDualEndedMeasurementJobControlSink:: | | | | |
| oamType | | | | |
| oamTool | ref | actor | | |
| isEnabled | | | | |
| testIdentifier | | | | |
| OnDemandDualEndedMeasurementJobControlSink:: | | | | |
| oamType | | | | |
| onDemandPerformanceData | | | | |
| startTime | | | | |
| stopTime | | | | |
| testIdentifier | | | | |
| OnDemandDualEndedMeasurementJobControlSource | e::: | | | |
| oamType | | | | |
| Source artifact | | pruned oved to | | Rationale |
| G8152LocalClass::localId | | | Mov | red to (refactored into) to all |
| | <u>All OA</u> | M Pacs | | DAM Pacs |
| ME | <u>e</u> | | | |
| Mep::adminState | | retained | | |
| Mep::mepMac | | retained | | |
| Mep::mel | | retained | | |

Table 7-2 MT MEP Classes Pruning/Refactoring

| G8152LocalClass::localIdList | pruned | | | |
|-------------------------------|-----------------|---|--|--|
| Mep::megId | retained | | | |
| Mep::mepId | retained | | | |
| <u>Mep::cvOamTool</u> | MtCcCvPac | | | |
| Mep::cvpEnable | MtCcCvPac | | | |
| Mep::ccEnable | MtCcCvPac | | | |
| Mep::ccPeriod | MtCcCvPac | | | |
| Mep::ccCos | MtCcCvPac | | | |
| <u>Mep::ccOamTool</u> | MtCcCvPac | | | |
| Mep::dpLoopbackEnable | Pruned | dpLoopback is for G.8113.2, is out of scope of G.8113.1. | | |
| <u>Mep::rdiOamTool</u> | <u>MtRdiPac</u> | | | |
| Mep::1ThOamTool | <u>MtLmPac</u> | | | |
| MEP Sink | | | | |
| MepSink::peerMepIdentifier | retained | | | |
| MepSink::aisOamTool | <u>MtAisPac</u> | Moved to (refactored into) to MtAisPac | | |
| MepSink::lckOamTool | <u>MtLekPae</u> | Moved to (refactored into) to MtLckPac | | |
| MepSink::remoteLockRequest | <u>MtLekPae</u> | Moved to (refactored into) to MtLckPac | | |
| MEP Source | | | | |
| <u>MepSource::ttlValue</u> | retained | | | |
| MepSource::lockInstructEnable | <u>MtLckPac</u> | Moved to (refactored into) to MtLckPac | | |
| MepSource::adminState | retained | | | |
| | | | | |

| MEP Bidirectional | | | |
|-------------------|--|--|--|
| | | | |

7.2.3 MIP attributes

The object class MtMipPac for MPLS-TP OAM functions is pruned and refactored from MipBidirectional used by MtMipOamSpec to augment Mip object class.

Since Mip class of G.8152 already have mipId and isFullMip attributes, it is much convenient to directly use G.8152's Mip class in G.8152.1 model.

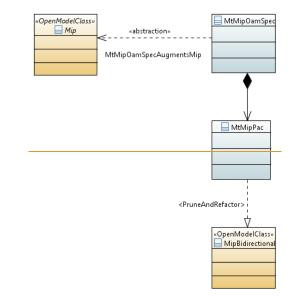


Figure 7-4 MPLS-TP MIP OAM augmentation & pruning/refactoring

The pruning/refactoring of the attributes of MEP is listed in the Table **II** 7-3.

< Editor Note: The pruning and refactoring of the attributes in the following Table II 7-3 have not been reviewed yet. Any suggestions are invited. >

| Source artifact | Source artifact To be prun or moved t | | | Rationale |
|--------------------------|--|---|----|---------------------------------|
| MipBidirectional:: | | | | |
| isFullMip | | | | |
| Source artifact | | o be pruned o r moved to | | Rationale |
| G8152LocalClass::localId | | | Mo | ved to (refactored into) to all |

Table 7-3 Pruning/refactoring of MIP AttributesMT MIP Classes Pruning/Refactoring

| | All OAM Pacs | the OAM Pacs | |
|------------------------------|--------------|--|--|
| MIP | | | |
| G8152LocalClass::localIdList | pruned | | |
| Mip::mipId | retained | | |
| Mip::ttlValue | retained | | |
| Mip::cvOamTool | MtCcCvPac | | |
| Mip::dpLoopbackEnable | Pruned | It is defined in G.8113.2, is out of scope of G.8113.1. | |
| MIPS | Sink | | |
| | | | |
| MIP S | ource | | |
| | | | |
| MIP Bidirectional | | | |
| <u>Mip::isFullMip</u> | retained | | |

7.2.4 MEP and MIP operations

The required operations to support MPLS-TP OAM functions for CC/CV, AIS, LCK, CSF, DM and LM are shown in the Figure 7-5.

MtMepInterface packages MPLS-TP OAM related Mep operations by pruning and refactoring from Mep related classes.

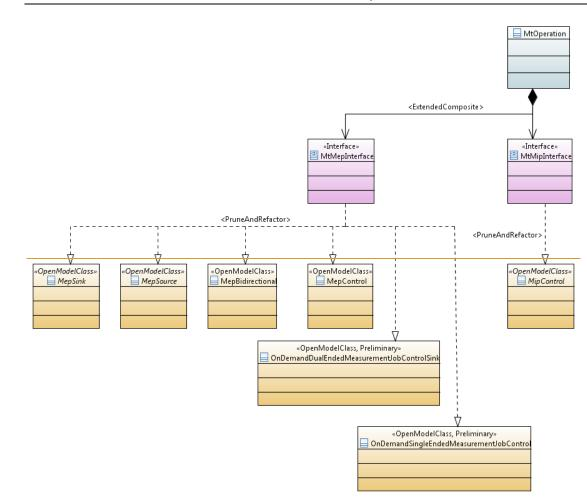
MtMipInterface packages MPLS-TP OAM related Mip operations by pruning and refactoring from Mip related classes.

<u>Editor Note: The pruning and refactoring of the operations should be further considered. Any suggestions are invited. ></u>

The MtOperationSpec class consists of the MtMepInterface and MtMipInterface interface classes.

Since all the operations are refactored into OAM maintenance functions Pacs (such as MtTstPac, MtCcPac, MtCvPac) and Measurement Job Pacs (such as OnDemandSingleEndedMeaJob and OnDemandDualEndedMeaJob), MtOperationSpec is not needed which could be removed from the model.

SG15-TD486R1/WP3



SG15-TD486R1/WP3

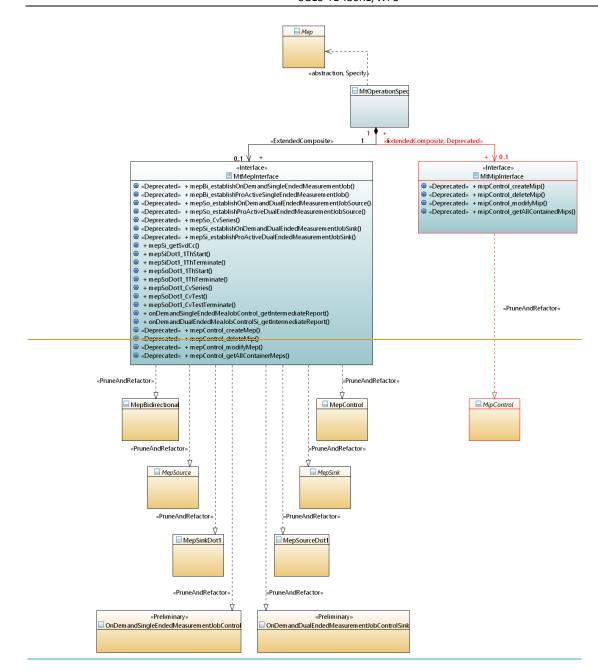


Figure 7-5 MPLS-TP Operation pruning/refactoring

The pruning/refactoring of the operations of MEP and MIP is listed in the Table II 7-4.

Table 7-4 Pruning/refactoring of MEP/MIP operations

| Source artifact | To be pruned or moved to | Rationale |
|---|-----------------------------|-----------|
| MepSink:: | | |
| establishOnDemandDualEndedMeasurementJobSink | | |
| establishProactiveDualEndedMeasurementJobSink | | |

| getSvdCc | |
|---|--|
| MepSource:: | |
| establishOnDemandDualEndedMeasurementJobSource | |
| establishProactiveDualEndedMeasurementJobSource | |
| CvSeries | |
| MepBidirectional:: | |
| establishOnDemandDualEndedMeasurementJob | |
| establishProactiveDualEndedMeasurementJob | |
| MepControl:: | |
| createMep | |
| modifyMep | |
| deleteMep | |
| getAllContainedMeps | |
| OnDemandDualEndedMeasurementJobControlSink:: | |
| getIntermediateReport | |
| OnDemandSingleEndedMeasurementJobControl:: | |
| getIntermediateReport | |
| MipControl:: | |
| createMip | |
| modifyMip | |
| deleteMip | |
| getAllContainedMips | |

7.3 OAM functions modelling

<Editor Note: Details are to be provided. >

7.3.1 Proactive OAM for performance measurement

<u>The procative OAM for performance measurement functions mainly use two object classes:</u> <u>MtProactiveDualEndedMeasurementJobPac and MtProactiveSingleEndedMeasurementJobPac.</u> <u>They are pruned and refactored from object classes of G.8152 as following.</u>

MtProactiveDualEndedMeasurementJobPac

ProactiveMeasurementJobControlSource::isEnabled

- ProactiveMeasurementJobControlSource::period
- ProactiveMeasurementJobControlSource::classOfService
- ProactiveMeasurementJobControlSource::testOfIdentifier
- ProactiveMeasurementJobControlSource::dataTlvLength
- ProactiveDualEndedMeasurementJobControlSource::oamType
- ProactiveDualEndedMeasurementJobControlSource::oamTool
- ProactiveDualEndedMeasurementJobControlSink::oamTool
- ProactiveDualEndedMeasurementJobControlSink::isEnabled
- ProactiveDualEndedMeasurementJobControlSink::oamType
- ProactiveDualEndedMeasurementJobControlSink::testIdentifier

MtProactiveSingleEndedMeasurementJobPac

- ProactiveMeasurementJobControlSource::isEnabled
- ProactiveMeasurementJobControlSource::period
- ProactiveMeasurementJobControlSource::classOfService
- ProactiveMeasurementJobControlSource::testOfIdentifier
- ProactiveMeasurementJobControlSource::dataTlvLength
- ProactiveSingleEndedMeasurementJobControlSource::oamType
- ProactiveSingleEndedMeasurementJobControlSink::oamType
- ProactiveSingleEndedMeasurementJobControlSink::classOfService
- ProactiveSingleEndedMeasurementJobControlSink::isEnabled

7.3.1.1 Proactive loss measurement (LM)

The dual-ended proactive LM by CCM uses MtProactiveDualEndedMeasurementJobPac and single-ended proactive LM by LMM/LMR uses MtProactiveSingleEndedMeasurementJobPac.

7.3.1.2 Proactive delay measurement (DM)

<u>The single-ended DM by DMM/DMR uses MtProactiveSingleEndedMeasurementJobPac and</u> <u>dual-ended DM by 1DM uses MtProactiveDualEndedMeasurementJobPac.</u>

7.3.2 On-demand OAM for performance measurement

The functions of On-demand OAM for performance measurement mainly use two object classes: MtOnDemandDualEndedMeasurementJobPac and

<u>MtOnDemandSingleEndedMeasurementJobPac</u>. They are pruned and refactored from object classes of G.8152 as following.

MtOnDemandDualEndedMeasurementJobPac

- OnDemandMeasurementJobControl::startTime
- OnDemandMeasurementJobControl::stopTime
- OnDemandMeasurementJobControl::oamPduGenerationType
- OnDemandMeasurementJobControl::measurementInterval
- OnDemandMeasurementJobControl::messagePeriod
- OnDemandMeasurementJobControl::repetitionPeriod

- OnDemandMeasurementJobControl::classOfService
- OnDemandMeasurementJobControl::testIdentifier
- OnDemandMeasurementJobControl::dataTlvLength
- OnDemandDualEndedMeasurementJobControlSink::oamType
- OnDemandDualEndedMeasurementJobControlSink::onDemandPerformanceData
- OnDemandDualEndedMeasurementJobControlSink::startTime
- OnDemandDualEndedMeasurementJobControlSink::stopTime
- OnDemandDualEndedMeasurementJobControlSink::testIdentifier

MtOnDemandSingleEndedMeasurementJobPac

- OnDemandMeasurementJobControl::startTime
- OnDemandMeasurementJobControl::stopTime
- OnDemandMeasurementJobControl::oamPduGenerationType
- OnDemandMeasurementJobControl::measurementInterval
- OnDemandMeasurementJobControl::messagePeriod
- OnDemandMeasurementJobControl::repetitionPeriod
- OnDemandMeasurementJobControl::classOfService
- OnDemandMeasurementJobControl::testIdentifier
- OnDemandMeasurementJobControl::dataTlvLength
- OnDemandSingleEndedMeasurementJobControlSource::oamType
- OnDemandSingleEndedMeasurementJobControlSink::oamType
- OnDemandSingleEndedMeasurementJobControlSink::onDemandPerformanceData

7.3.2.1 On-demand loss measurement

This function commonly be performed by the method of single-ended on demand LM with LMM/LMR, so only MtOnDemandSingleEndedMeasurementJobPac is used.

7.3.2.2 On-demand delay measurement

The single-ended DM by DMM/DMR uses MtOnDemandSingleEndedMeasurementJobPac and dual-ended DM by 1DM uses MtOnDemandDualEndedMeasurementJobPac.

7.3.2.3 Throughput measurement

<u>The single-ended throughput function uses MtOnDemandSingleEndedMeasurementJobPac and</u> <u>the dual-ended throughput function uses MtOnDemandDualEndedMeasurementJobPac.</u>

7.3.3 Proactive fault management

The attributes of this function can be set as MepControl creates the Mep instances by using createMep operation.

7.3.3.1 Continuity check and connectivity verification (CC/CV)

This function mainly uses two object classes: MtCcPac and MtCvPac. They are pruned and refactored from G.8152 information models as followings.

<u>MtCcPac</u>

- Mep::ccEnable
- Mep::ccPeriod
- Mep::ccCos
- Mep::ccOamTool

MtCvPac

- Mep::cvOamTool
- <u>– Mep::cvpEnable</u>
- Mip::cvOamTool
- MepSourceDot1::CvSeries()

Note 1 - The ccOamTool and cvOamTool can only support G.8121.1, because G.8121.2 is out of scope of this Recommandation.

7.3.3.2 Remote defect indication (RDI)

This function mainly uses object class MtRdiPac. It is pruned and refactored from G.8152 information model as followings.

<u>MtRdiPac</u>

- Mep::rdiOamTool

7.3.3.3 Alarm indication signal (AIS)

This function mainly uses object class MtAisPac. It is pruned and refactored from G.8152 information model as followings.

<u>MtAisPac</u>

- MT_CtpSi::aisOamTool
- ____MT_CtpSi::aisPeriod
- MT_CtpSi::aisCos
- MepSi::aisOamTool

Note 1 - The aisOamTool can only support G.8121.1, because G.8121.2 is out of scope of this recommandation.

7.3.3.4 Locked signal (Lock report)

This function mainly uses object class MtLckPac. It is pruned and refactored from G.8152 information model as followings.

<u>MtLckPac</u>

- MT_CtpSi::lckOamTool
- <u>— MT_CtpSi::lckPeriod</u>
- MT_CtpSi::lckCos
- MepSi::lckOamTool

Note 1 - The lckOamTool can only support G.8121.1, because G.8121.2 is out of scope of this recommandation.

- 47 -

SG15-TD486R1/WP3

7.3.3.5 Client signal failure (CSF)

The MtCcPac for CSF is defined in 7.3.3.1 can be used.

7.3.4 On-demand fault management

7.3.4.1 Connectivity verification (CV)

The MtCvPac for proactive CV is defined in 7.3.3.1 can be used.

7.3.4.2 Diagnostic test (DT)

Bidirectional loopback(LB) for DT, the MtCvPac defined in 7.3.3.1 can be used.

<u>Unidirectional TST for DT, the MtTstPac is pruned and refactored from G.8152 information model</u> <u>as followings.</u>

<u>MtTstPac</u>

- Mep::1ThOamTool
- MepSo::ttlValue
- Mip::ttlValue
- MepSourceDot1::1ThStart()
- MepSourceDot1::1ThTermination()
- MepSinkDot1::1ThStart()
- MepSinkDot1::1ThTermination()

7.3.1 Continuity check and connectivity verification (CC/CV)

< Editor Note: : There is just a sample. Details are to be provided.>

7.3.2 Alarm indication signal (AIS)

<Editor Note: : There is just a sample. Details are to be provided.>

7.3.3 Client signal fail (CSF)

<Editor Note: : There is just a sample. Details are to be provided.>

7.3.4 Locked signal (Lock report)

< Editor Note: : There is just a sample. Details are to be provided.>

7.3.5 Delay measurement

7.3.5.1 Delay measurement 1-way

< Editor Note: : There is just a sample. Details are to be provided.>

7.3.5.2 Delay measurement 2-way

< Editor Note: : There is just a sample. Details are to be provided.>

7.3.6 Loss measurement

7.3.6.1 Loss measurement 1-way

<Editor Note: : There is just a sample. Details are to be provided.>

7.3.6.2 Loss measurement 2-way

< Editor Note: : There is just a sample. Details are to be provided.>

7.3.7 Diagnostic test

< Editor Note: Details are to be provided. >

7.3.8 Route tracing

< Editor Note: Details are to be provided. >

7.4 UML model files

This sub-clause contains the UML model files developed using .the Papyrus open-source modelling tool.



G.8152.1_v0.04. zip

This zip contains the ITU-T G.8152.1 model files (i.e., the .project, .di, .notation and .uml files) and the profiles.

The G.8152.1 0.04 model uses the following modelling tool and profiles

o Eclipse 4.9 (i.e. version 2018.09)

o Papyrus 4.1.0,

- o OpenModel_Profile 0.2.17,
- o OpenInterfaceModel_Profile 0.0.10,
- o ProfileLifecycle_Profile 0.0.4, and

o Gendoc v0.7.1

<Editor Note: detail uml models are to be provided. >

8 Data Models of MPLS-TP OAM

This clause contains the interface-protocol-specific data models of the MPLS-TP OAM functions identified in Clause 6. These data models are translated from the interface-protocol-neutral UML information specified in Clause 7.

8.1 YANG Data Models

This clause contains the G.8152.1 YANG data model.

The YANG file and tree are attached as:

g.-8152.1-v-0.04@2020-02-05.yang



g.-8152.1-v-0.04@2020-02-05.tree

The G.8152.1 YANG model is translated, from the interface-protocol-neutral UML information provided in Clause 7.3. The translation is done with the assistance of the Open Source translation tooling xmi2yang, which is developed according to the [b-ONF TR-531] Mapping Guidelines.

8.2 Others Data Models

For further study.

Annex A

<Editor Note: detail annex A is to be provided. >

<Annex Title>

(This annex forms an integral part of this Recommendation.)

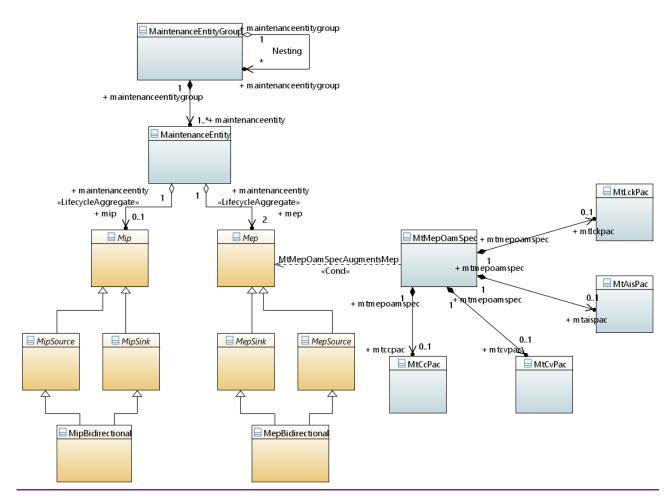
<Body of annex A>

Appendix I

Overview of the MPLS-TP OAM model configuration cases

(This appendix does not form an integral part of this Recommendation.)

The information model of G.8152.1 contains ME,MEG,MEP,MIP, and several OAM function Pacs. In a specific case of OAM configuration, it is necessary to describe how these object classes are used.





From the figure I-1, some constraint need to be considered:

- In case of an unidirectinal ME, it uses a MepSource at the head-end and MepSink at the tail-end, the MepBidirectional is not used.
- In case of a bidirectional ME, it uses a MepBidirectional at the head-end and the tail-end, the MepSource and MepSink are not used.
- In case of point-to-multipoint MEG, several MEs could share MepSource at root end.

I.1 MEP and MIP configuration

The RFC6371 provided four type of ME and the G.8110.1 provided point-to-point and point-to-multipoint MEG, the following table concludes all configuration cases.

| Case | ME & MEG | MEP | MIP |
|---|---|---|--|
| <u>A unidirectional</u> <u>point-to-point</u> <u>transport path</u> | <u>A single unidirectional</u> <u>ME in the</u> <u>point-to-point MEG</u> | <u>A pair of MepSource</u> and MepSink (the MepSource is at the head-end of the path and the MepSink is at the tail-end of the path). | Zero or several pairs of MipSink and MipSource |
| Associated bidirectional point-to-point transport paths | <u>Two independent</u> <u>unidirectional MEs in</u> <u>the point-to-point</u> <u>MEG</u> | <u>A pair of MepSource</u> and MepSink for each direction of the path (the MepSource is at the head-end of the path and the MepSink is at the tail-end of the path). | Zero or several pairs of MipSink and MipSource |
| <u>Co-routed</u> <u>bidirectional</u> <u>point-to-point</u> <u>transport paths</u> | <u>A single bidirectional</u> <u>ME in the</u> <u>point-to-point MEG</u> | <u>A pair of</u> <u>MepBidirectional</u> | Zero or serveral MepBidirectional |

Table I-1 MEP and MIP configuration

| <u>Unidirectional</u> <u>point-to-multipoint</u> <u>transport path</u> | <u>A single unidirectional</u> <u>ME for each leaf in</u> <u>point-to-multipoint</u> <u>MEG</u> | A pair of MepSource and MepSink for the path of each of the leaves (the MepSource is at the root and the MepSink is at the leaf. Can use/share a common MepSource at the root.). | Zero or several pairs of <u>MipSink and</u> <u>MipSource</u> |
|--|--|--|--|
|--|--|--|--|

Note 1 - The OAM mechanism in G.8113.1 only supports co-routed bidirectional point-to-point MPLS-TP connections.

<u>Note 2 - Unidirectional point-to-point and point-to-multipoint MPLS-TP connections will be</u> <u>addressed in a future edition of G.8113.1.</u>

Note 3 - Associated bidirectional point-to-point MPLS-TP connections is not specified in current <u>G.8113.1.</u>

I.2 OAM Pac configuration

All OAM function attributes are pruned & refactored from G.8152 model to form MtCc/Cv/Lck/AisPacs in G.8152.1, and anchor to the MtMepOamSpec class. When configuring an specific OAM function on a transport path, Mep could be enhanced by using one or more Pacs of MtMepOamSpec.

Appendix IIAnalysis of G.8152 attributes & operations for G.8152.1

(This appendix does not form an integral part of this Recommendation.)

This appendix summarized the analysis and disposition of the attributes and operations of the base G.8152 model on whether they should be retained, refactored or pruned for G.8152.1, and the rationale of doing so.

| Source artifact | To be pruned or moved to | <u>Rationale</u> |
|--|-----------------------------|-------------------------|
| Inherited by MT_ConnectionTerminationPoint/Sink/Source/Bidirectional | | |
| Address::address | Pruned | Not needed. |
| G8152LocalClass::localIdList | Pruned | Not needed. |

Table II-1 MT TTP and CTP Pruning/Refactoring

| LocalClass::localId | Retained | For identifying the instance. |
|--|---------------|---|
| G8152LayerProtocol::layerProtocolName | pruned | Not needed. |
| G8152LayerProtocol:: lpSpec | pruned | No Spec is needed so far. |
| <u>G8152LayerProtocol::configuredClientCapacity</u> | <u>pruned</u> | Not needed. This attribute is from the core model LayerProtocol. The client LTP association should provide all necessary detail hence this attribute is questionable, even in the core model. |
| G8152LayerProtocol::lpDirection | <u>pruned</u> | Not needed. Already have explicit Bi/Sink/Source object class instances (although in most case is Bidirectional), so no need for the attribute lpDirection (which is Bi/Si/So/UndefinedOrUnkno wn) |
| G8152LayerProtocol::terminationState | pruned | Indicates whether the layer is terminated and if so how. For MT CTP, it is not terminated. |
| State_Pac::lifecycleState | pruned | It can be inherited from the <u>LTP.</u> |
| State_Pac::administrativeState | pruned | It can be inherited from the <u>LTP.</u> |
| State_Pac::administrativeControl | pruned | It can be inherited from the <u>LTP.</u> |
| State_Pac::operationalState | pruned | It can be inherited from the LTP. |
| Extension::extension | retained | |
| Label::label | retained | |
| Name::name | retained | |
| ClientLayerSpecificAdaptationMi_Pac::clientlayerspeci ficadaptationmi_pac | Pruned | Not needed. |

| AdminState::adminState | retained | | |
|--|--------------------------------|---|--|
| MT_ConnectionTerminationPointSink | | | |
| tc2PhbMapping | pruned | Qos is out of scope of G.8152.1 | |
| <u>qosDecodingMode</u> | pruned | Qos is out of scope of G.8152.1 | |
| <u>lckOamTool</u> <u>lckOamTool:OamTool → move to G.8152.1 MtLckPac</u> | refactored: <u>MtLckPac</u> | MT CTP Sink Pac aggregates (new extended composite) new MtLckSiPac, which has | |
| <u>lckPeriod</u> <u>lckPeriod::LckAisPeriod</u> → move to G.8152.1 <u>MtLckPac</u> | refactored: <u>MtLckPac</u> | three attributes: <u>lckOamTool:OamTool,</u> <u>lckPeriod::LckAisPeriod and</u> <u>lckCos::Integer</u> | |
| <u>lckCos</u> <u>lckCos::Integer</u> → move to G.8152.1 MtLckPac | refactored: <u>MtLckPac</u> | | |
| aisOamTool aisOamTool:OamTool → move to G.8152.1 MtAisPac | refactored: <u>MtAisPac</u> | MT CTP Sink Pac aggregates (new extended composite) new MtAisSiPac, which has | |
| aisPeriod aisPeriod:LckAisPeriod → move to G.8152.1 MtAisPac | refactored: <u>MtAisPac</u> | three attributes: aisOamTool:OamTool, aisPeriod::LckAisPeriod and aisCos::Integer | |
| aisCos aisCos:Integer → move to G.8152.1 MtAisPac | refactored: <u>MtAisPac</u> | | |
| MT_ConnectionTerminationPointSource | | | |
| tc2PhbMapping | pruned | Qos is out of scope of G.8152.1 | |
| <u>qosDecodingMode</u> | pruned | Qos is out of scope of G.8152.1 | |
| <u>apsOamCos</u> | pruned | APS is out of scope of G.8152.1 | |

| MT_ConnectionTerminatio | onPointBidirectio | onal |
|---|-------------------|---|
| _mepBidirectional | retained | |
| _mipBidirectional | retained | |
| | | |
| Inherited by MT_TrailTerminationP | oint/Sink/Source | /Bidirectional |
| G8152LocalClass::localId | <u>Retained</u> | For identifying the instance |
| G8152GlobalClass::localIdList | pruned | This is not needed |
| G8152LocalClass::localIdList | pruned | This is not needed |
| | | |
| <u>G8152GlobalClass::uuid</u> | <u>Retained</u> | For identifying the instance |
| G8152LayerProtocol::layerProtocolName | pruned | The object class already indicates it is MT TTP |
| G8152LayerProtocol::_lpSpec | pruned | No Spec is needed so far. |
| <u>G8152LayerProtocol::configuredClientCapacity</u> | <u>pruned</u> | Not needed. This attribute is from the core model LayerProtocol. The client LTP association should provide all necessary detail hence this attribute is questionable, even in the core model. |
| G8152LayerProtocol::lpDirection | pruned | Not needed. Already have explicit Bi/Sink/Source object class instances (although in most case is Bidirectional), so no need for the attribute lpDirection (which is Bi/Si/So/UndefiedOrUnknow n). |
| <u>G8152LayerProtocol::terminationState</u> | pruned | Not needed. MT TTP is terminated. |

| Pacs::Tp_Pac::alarmStatus | <u>Retained</u> | Retained for MT TTP Sink | |
|---|------------------------|--|--|
| Pacs::Tp Pac::crossConnectionObjectPointer | pruned | Not needed | |
| Pacs::Tp_Pac::currentProblemList | retained | Retained for MT TTP Sink | |
| Pacs::Tp_Pac::alarmSeverityAssignmentProfilePointer | <u>Retained</u> | Retained for MT TTP Sink | |
| Serverlayerspecificadaptationmi_pac | pruned | Not needed | |
| mt_connectionterminationpoint | retained | | |
| MT_TrailTerminati | onPointSink | | |
| <u>lmTfMin</u> <u>lmTfMin:Boolean</u> → move to G.8152.1 MtLmPac | refactored: MtLmPac | MT TTP Sink Pac aggregates (new extended composite) new MtLmSiPac, which has | |
| <u>ImDegm</u> <u>ImDegm:Integer</u> → move to G.8152.1 MtLmPac | refactored: MtLmPac | four attributes: lmTfMin:Boolean lmDegm:Integer | |
| $\frac{\text{lmM}}{\text{lmM:Integer} \rightarrow \text{move to G.8152.1 MtLmPac}}$ | refactored: MtLmPac | <u>lmM:Integer</u> <u>lmDegThr:Integer</u> | |
| <u>ImDegThr</u> <u>ImDegThr:Integer</u> → move to G.8152.1 MtLmPac | refactored: MtLmPac | | |
| currentProblemList | retained | | |
| MT_TrailTerminatio | onPointSource | | |
| <u>ttlValue</u> | retained | | |
| | | | |
| | | | |
| MT_TrailTerminationPointBidirectional | | | |
| <u>_sccTp</u> | pruned | Assume not in the scope of <u>G.8152.1</u> | |
| <u>mccCtp</u> | pruned | Assume not in the scope of <u>G.8152.1</u> | |

| _mepBidirectional | retained | |
|--------------------------------|----------|--|
| _ethConnectionTerminationPoint | retained | |

Table II-12 MT MEP Classes Pruning/Refactoring

| Source artifact | To be pruned or moved to | Rationale |
|------------------------------|-----------------------------|---|
| G8152LocalClass::localId | All OAM Pacs | Moved to (refactored into) to all the OAM Pacs |
| ME | <u>.</u> | |
| Mep::adminState | retained | |
| Mep::mepMac | retained | |
| Mep::mel | retained | |
| G8152LocalClass::localIdList | pruned | |
| Mep::megId | retained | |
| Mep::mepId | retained | |
| Mep::cvOamTool | <u>MtCcCvPac</u> | |
| Mep::cvpEnable | <u>MtCcCvPac</u> | |
| Mep::ccEnable | <u>MtCcCvPac</u> | |
| Mep::ccPeriod | <u>MtCcCvPac</u> | |
| Mep::ccCos | <u>MtCcCvPac</u> | |
| Mep::ccOamTool | <u>MtCcCvPac</u> | |
| Mep::dpLoopbackEnable | Pruned | dpLoopback is for G.8113.2, is out of scope of G.8113.1. |
| Mep::rdiOamTool | MtRdiPac | |
| Mep::1ThOamTool | MtLmPac | |
| MEP Sink | | |

MepSink::peerMepIdentifier retained MepSink::aisOamTool **MtAisPac** Moved to (refactored into) to MtAisPac MepSink::lckOamTool MtLckPac Moved to (refactored into) to MtLckPac MepSink::remoteLockRequest MtLckPac Moved to (refactored into) to MtLckPac **MEP Source** MepSource::ttlValue retained MepSource::lockInstructEnable MtLckPac Moved to (refactored into) to MtLckPac MepSource::adminState retained **MEP Bidirectional**

Table II-23 MT MIP Classes Pruning/Refactoring

| Source artifact | To be pruned or moved to | Rationale |
|------------------------------|-----------------------------|---|
| G8152LocalClass::localId | All OAM Pacs | Moved to (refactored into) to all the OAM Pacs |
| M | <u>P</u> | |
| G8152LocalClass::localIdList | pruned | |
| Mip::mipId | retained | |
| Mip::ttlValue | retained | |
| Mip::cvOamTool | <u>MtCcCvPac</u> | |

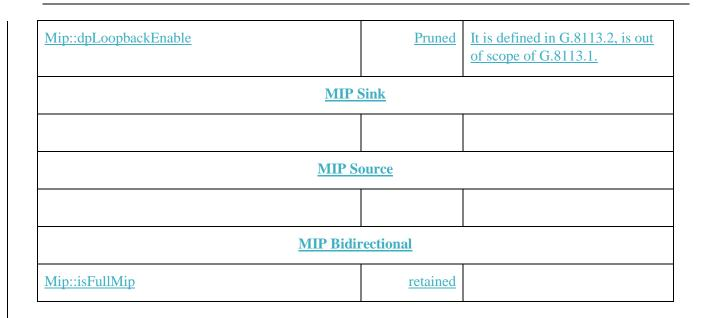


Table II-34 Pruning/refactoring of MEP/MIP operations

| Source artifact | To be pruned or moved to | Rationale |
|--|-----------------------------|---|
| MtMepInte | erface | |
| mepSi_establishOnDemandDualEndedMeasurementJ obSink | Pruned | Achieved via object creation of an instance of OnDemandDualEndedMeaJob and a subtending OnDemandDualEndedMeasure mentJobControl instance |
| mepSi_establishProactiveDualEndedMeasurementJob Sink | Pruned | Achieved via object creation of an instance of ProactiveDualEndedMeaJob and a subtending ProactiveDualEndedMeasurem entJobControl instance |
| mepSi_getSvdCc | <u>Retained</u> | <u>Cc is a Proactive FM function</u> <u>using CCM which is an ITU-T</u> <u>OAM mechanism</u> |
| mepSo_establishOnDemandDualEndedMeasurement JobSource | Pruned | Achieved via object creation of an instance of OnDemandDualEndedMeaJob and a subtending OnDemandDualEndedMeasure |

| | | mentJobControl instance |
|---|-----------------|---|
| mepSo_establishProactiveDualEndedMeasurementJo bSource | Pruned | Achieved via object creation of an instance of ProactiveDualEndedMeaJob and a subtending ProactiveDualEndedMeasurem entJobControl instance |
| mepSo_CvSeries | Pruned | <u>Achieved via</u> mepSoDot1_CvSeries |
| mepBi_establishOnDemandDualEndedMeasurementJ ob | Pruned | Achieved via object creation of an instance of OnDemandDualEndedMeaJob and a subtending OnDemandDualEndedMeasure mentJobControl instance |
| <u>mepBi_establishProactiveDualEndedMeasurementJo</u> <u>b</u> | Pruned | Achieved via object creation of an instance of ProactiveDualEndedMeaJob and a subtending ProactiveDualEndedMeasurem entJobControl instance |
| mepSoDot1 1ThStart | <u>Retained</u> | <u>1Th is an On-demand PM</u> <u>function using TST which is an</u> <u>ITU-T OAM mechanism</u> |
| mepSoDot1_1ThTerminate | <u>Retained</u> | <u>1Th is an On-demand PM</u> <u>function using TST which is an</u> <u>ITU-T OAM mechanism</u> |
| mepSoDot1_CvSeries | <u>Retained</u> | Cv is a Proactive FM function using CCM or an On-demand FM function using LB which both are ITU-T OAM mechanisms |
| mepSoDot1_CvTest | <u>Retained</u> | Cv is a Proactive FM function using CCM or an On-demand FM function using LB which both are ITU-T OAM mechanisms |
| mepSoDot1_CvTestTerminate | <u>Retained</u> | Cv is a Proactive FM function using CCM or an On-demand FM function using LB which |

| | | both are ITU-T OAM mechanisms |
|--|-----------------|--|
| mepSiDot1_1ThStart | <u>Retained</u> | <u>1Th is an On-demand PM</u> <u>function using TST which is an</u> <u>ITU-T OAM mechanism</u> |
| mepSiDot1_1ThTerminate | <u>Retained</u> | <u>1Th is an On-demand PM</u> <u>function using TST which is an</u> <u>ITU-T OAM mechanism</u> |
| mepControl_createMep | Pruned | Achieved via object creation of an instance of Mep |
| mepControl_deleteMep | Pruned | Achieved via object deletion of an instance of Mep |
| mepControl_getAllContainedMeps | Pruned | Achieved via retrieval of all object instances of Mep |
| mepControl_modifyMep | Pruned | <u>Achieved via object</u> modification of an instance of <u>Mep</u> |
| onDemandDualEndedMeaJobControl_getIntermediat eReport | <u>Retained</u> | This is an ITU-T measurement job |
| onDemandSingleEndedMeaJobControl_getIntermedi ateReport | Retianed | This is an ITU-T measurement job |
| <u>MtMipInte</u> | erface | |
| mipControl_createMip | Pruned | Achieved via object creation of an instance of Mip |
| mipControl_modifyMip | Pruned | <u>Achieved via object</u> <u>modification of an instance of</u> <u>Mip</u> |
| mipControl_deleteMip | Pruned | Achieved via object deletion of an instance of Mip |
| mipControl_getAllContainedMips | Pruned | Achieved via retrieval of all contained instances of Mip |

| Table II-5 MT Measurement Job Classes Pruning/Refactoring | | | | |
|--|--|--|--|--|
| Source artifact | <u>To be pruned or</u> <u>moved to</u> | <u>Rationale</u> | | |
| <u>Inherited by</u> <u>ProactiveSingleEndedMeasurementJobControlSource/Sink/SourcG8113Dot1/SinkG8113Dot1</u> | | | | |
| G8152LocalClass::localIdList | Pruned | Not needed. | | |
| State_Pac::lifecycleState | pruned | It can be inherited from the LTP. | | |
| State_Pac::administrativeState | pruned | It can be inherited from the LTP. | | |
| State_Pac::administrativeControl | pruned | It can be inherited from the LTP. | | |
| State_Pac::operationalState | pruned | It can be inherited from the LTP. | | |
| Extension::extension | pruned | Not needed. | | |
| Label::label | pruned | Not needed. | | |
| Name::name | pruned | Not needed. | | |
| | | | | |
| | | | | |
| ProactiveSingleEndedMeasure | ementJobControlSource | | | |
| oamType <u>ProactiveSingleEndedMeasurementJobControlSource:</u> oamType→ move to G.8152.1 <u>ProactiveSingleEndedMeasJob</u> | refactored: ProactiveSingleEn dedMeaJob | ProactiveSingleEnded MeaJob is used for 2-way measurement. | | |
| <u>isEnabled</u> <u>ProactiveSingleEndedMeasurementJobControlSource::i</u> <u>sEnabled→ move to G.8152.1</u> <u>ProactiveSingleEndedMeasJob</u> | refactored: <u>ProactiveSingleEn</u> dedMeaJob | | | |
| <u>period</u> <u>ProactiveSingleEndedMeasurementJobControlSource:</u> <u>period</u> → move to G.8152.1 | refactored: ProactiveSingleEn dedMeaJob | | | |

| ProactiveSingleEndedMeasJob | | |
|---|--|--|
| <u>classOfService</u> <u>ProactiveSingleEndedMeasurementJobControlSource:</u> : <u>classOfService→ move to G.8152.1</u> <u>ProactiveSingleEndedMeasJob</u> | <u>refactored:</u> <u>ProactiveSingleEn</u> <u>dedMeaJob</u> | |
| <u>testIdentifier</u> <u>ProactiveSingleEndedMeasurementJobControlSource::t</u> <u>estIdentifier→ move to G.8152.1</u> <u>ProactiveSingleEndedMeasJob</u> | <u>refactored:</u> <u>ProactiveSingleEn</u> <u>dedMeaJob</u> | |
| <u>dataTlvLength</u> <u>ProactiveSingleEndedMeasurementJobControlSource:</u> <u>dataTlvLength→ move to G.8152.1</u> <u>ProactiveSingleEndedMeasJob</u> | <u>refactored:</u> <u>ProactiveSingleEn</u> <u>dedMeaJob</u> | |
| ProactiveSingleEndedMeasur | <u>ementJobControlSink</u> | |
| oamType <u>ProactiveSingleEndedMeasurementJobControlSink::oa</u> <u>mType→ move to G.8152.1</u> <u>ProactiveSingleEndedMeaJob</u> | refactored: ProactiveSingleEn dedMeaJob | ProactiveSingleEnded MeaJob is used for 2-way measurement. |
| <u>isEnabled</u> <u>ProactiveSingleEndedMeasurementJobControlSink::isE</u> <u>nabled→ move to G.8152.1</u> <u>ProactiveSingleEndedMeaJob</u> | <u>refactored:</u> <u>ProactiveSingleEn</u> <u>dedMeaJob</u> | |
| period <u>ProactiveSingleEndedMeasurementJobControlSink::per</u> iod→ move to G.8152.1 ProactiveSingleEndedMeaJob | refactored: ProactiveSingleEn dedMeaJob | |
| | | |
| | | |
| ProactiveSingleEndedMeasurementJobCont | rolSourceG8113Dot1/Sin | <u>nkG8113Dot1</u> |
| | | |
| | | |
| | | |

| Inherited by ProactiveDualEndedMeasurementJobSource/Sink | | | | |
|---|---|--|--|--|
| | | | | |
| G8152LocalClass::localIdList | Pruned | Not needed. | | |
| State_Pac::lifecycleState | pruned | It can be inherited from the LTP. | | |
| State Pac::administrativeState | pruned | It can be inherited from the LTP. | | |
| State Pac::administrativeControl | pruned | It can be inherited from the LTP. | | |
| State Pac::operationalState | pruned | It can be inherited from the LTP. | | |
| Extension::extension | pruned | Not needed. | | |
| Label::label | pruned | Not needed. | | |
| Name::name | pruned | Not needed. | | |
| | | | | |
| | | | | |
| G8152LocalClass::localIdList | Pruned | Not needed. | | |
| State Pac::lifecycleState | pruned | It can be inherited from the LTP. | | |
| State Pac::administrativeState | pruned | It can be inherited from the LTP. | | |
| State Pac::administrativeControl | pruned | It can be inherited from the LTP. | | |
| State_Pac::operationalState | pruned | It can be inherited from the LTP. | | |
| Extension::extension | pruned | Not needed. | | |
| ProactiveDualEndedMeasurementJobControlSource | | | | |
| oamType ProactiveDualEndedMeasurementJobControlSource::oa mType→ move to G.8152.1 | refactored: MtProactiveDualE ndedMeaJob | MtProactiveDualEnde dMeaJob is used for 1-way measurement. | | |

| - 65 - | |
|--------|--|
| | |

| MtProactiveDualEndedMeaJob | | |
|---|--|--|
| oamTool <u>ProactiveDualEndedMeasurementJobControlSource::oa</u> <u>mType→ move to G.8152.1</u> <u>MtProactiveDualEndedMeaJob</u> | refactored: <u>MtProactiveDualE</u> ndedMeaJob | |
| isEnabled <u>ProactiveDualEndedMeasurementJobControlSource::is</u> <u>Enabled→ move to G.8152.1</u> <u>MtProactiveDualEndedMeaJob</u> | refactored: <u>MtProactiveDualE</u> ndedMeaJob | |
| period ProactiveDualEndedMeasurementJobControlSource::pe riod→ move to G.8152.1 MtProactiveDualEndedMeaJob | refactored: <u>MtProactiveDualE</u> ndedMeaJob | |
| <u>classOfService</u> <u>ProactiveDualEndedMeasurementJobControlSource::cl</u> <u>assOfService→ move to G.8152.1</u> <u>MtProactiveDualEndedMeaJob</u> | refactored: MtProactiveDualE ndedMeaJob | |
| testIdentifier ProactiveDualEndedMeasurementJobControlSource::te stIdentifier→ move to G.8152.1 MtProactiveDualEndedMeaJob | refactored: MtProactiveDualE ndedMeaJob | |
| ProactiveDualEndedMeasur | ementJobControlSink | |
| <u>oamType</u> <u>ProactiveDualEndedMeasurementJobControlSink::oam</u> <u>Type→ move to G.8152.1</u> <u>MtProactiveDualEndedMeaJob</u> | refactored: <u>MtProactiveDualE</u> ndedMeaJob | MtProactiveDualEnde dMeaJob is used for 1-way measurement. |
| <u>isEnabled</u> <u>ProactiveDualEndedMeasurementJobControlSink::isEn</u> <u>abled→ move to G.8152.1</u> <u>MtProactiveDualEndedMeaJob</u> | refactored: <u>MtProactiveDualE</u> ndedMeaJob | |
| period ProactiveDualEndedMeasurementJobControlSink::peri od→ move to G.8152.1 MtProactiveDualEndedMeaJob | refactored: <u>MtProactiveDualE</u> ndedMeaJob | |

| <u>testIdentifier</u> <u>ProactiveDualEndedMeasurementJobControlSink::testI</u> <u>dentifier</u> → move to G.8152.1 <u>MtProactiveDualEndedMeaJob</u> | refactored: <u>MtProactiveDualE</u> ndedMeaJob | | | |
|--|--|--|--|--|
| | | | | |
| Inherited by OnDemandSingleEnd | Inherited by OnDemandSingleEndedMeasurementJobControl | | | |
| <u>oamType</u> <u>OnDemandSingleEndedMeasurementJobControl::oamType→ move to G.8152.1</u> <u>MtOnDemandSingleEndedMeaJob</u> | refactored: <u>MtOnDemandSing</u> <u>leEndedMeaJob</u> | MtOnDemandSingleE ndedMeaJob is used for 2-way measurement. | | |
| <u>startTime</u> <u>OnDemandSingleEndedMeasurementJobControl::startT</u> <u>ime→ move to G.8152.1</u> <u>MtOnDemandSingleEndedMeaJob</u> | refactored: <u>MtOnDemandSing</u> leEndedMeaJob | | | |
| <u>stopTime</u> <u>OnDemandSingleEndedMeasurementJobControl::stopT</u> <u>ime→ move to G.8152.1</u> <u>MtOnDemandSingleEndedMeaJob</u> | refactored: <u>MtOnDemandSing</u> <u>leEndedMeaJob</u> | | | |
| <u>oamPduGenerationType</u> <u>ProactiveDualEndedMeasurementJobControl::oamPdu</u> <u>GenerationType→ move to G.8152.1</u> <u>MtOnDemandSingleEndedMeaJob</u> | refactored: <u>MtOnDemandSing</u> leEndedMeaJob | | | |
| <u>classOfService</u> <u>OnDemandSingleEndedMeasurementJobControl::class</u> <u>OfService→ move to G.8152.1</u> <u>MtOnDemandSingleEndedMeaJob</u> | refactored: <u>MtOnDemandSing</u> leEndedMeaJob | | | |
| testIdentifier OnDemandSingleEndedMeasurementJobControl::testId entifier→ move to G.8152.1 MtOnDemandSingleEndedMeaJob | refactored: <u>MtOnDemandSing</u> <u>leEndedMeaJob</u> | | | |
| <u>measurementInterval</u> <u>OnDemandSingleEndedMeasurementJobControl::meas</u> <u>urementInterval→ move to G.8152.1</u> <u>MtOnDemandSingleEndedMeaJob</u> | refactored: MtOnDemandSing leEndedMeaJob | | | |

| <u>messagePeriod</u> <u>OnDemandSingleEndedMeasurementJobControl::mess</u> <u>agePeriod→ move to G.8152.1</u> <u>MtOnDemandSingleEndedMeaJob</u> | refactored: <u>MtOnDemandSing</u> <u>leEndedMeaJob</u> | |
|---|---|---|
| <u>dataTlvLength</u> <u>OnDemandSingleEndedMeasurementJobControl::dataT</u> <u>lvLength→ move to G.8152.1</u> <u>MtOnDemandSingleEndedMeaJob</u> | refactored: <u>MtOnDemandSing</u> <u>leEndedMeaJob</u> | |
| repetitionPeriod OnDemandSingleEndedMeasurementJobControl::repeti tionPeriod→ move to G.8152.1 MtOnDemandSingleEndedMeaJob | refactored: MtOnDemandSing leEndedMeaJob | |
| onDemandPerformanceData OnDemandSingleEndedMeasurementJobControl::onDe mandPerformanceData→ move to G.8152.1 MtOnDemandSingleEndedMeaJob | refactored: <u>MtOnDemandSing</u> <u>leEndedMeaJob</u> | |
| Inherited by OnDemandSingleEndedN | <u> AeasurementJobControl</u> | <u>Source</u> |
| oamType OnDemandSingleEndedMeasurementJobControlSource ::oamType→ move to G.8152.1 MtOnDemandDualEndedMeaJob | <u>refactored:</u> <u>MtOnDemandDua</u> <u>lEndedMeaJob</u> | MtOnDeamndDualEn dedMeaJob is used for 1-way measurement. |

| <u>startTime</u> <u>OnDemandSingleEndedMeasurementJobControlSource</u> <u>::startTime→ move to G.8152.1</u> <u>MtOnDemandDualEndedMeaJob</u> | refactored: <u>MtOnDemandDua</u> <u>lEndedMeaJob</u> | |
|---|--|--|
| <u>stopTime</u> <u>OnDemandSingleEndedMeasurementJobControlSource</u> <u>::stopTime→ move to G.8152.1</u> <u>MtOnDemandDualEndedMeaJob</u> | refactored: <u>MtOnDemandDua</u> <u>lEndedMeaJob</u> | |
| oamPduGenerationType OnDemandSingleEndedMeasurementJobControlSource ::oamPduGenerationType→ move to G.8152.1 MtOnDemandDualEndedMeaJob | refactored: <u>MtOnDemandDua</u> <u>lEndedMeaJob</u> | |

| <u>classOfService</u> <u>OnDemandSingleEndedMeasurementJobControlSource</u> <u>::classOfService→ move to G.8152.1</u> <u>MtOnDemandDualEndedMeaJob</u> | refactored: <u>MtOnDemandDua</u> <u>lEndedMeaJob</u> | | |
|--|---|---|--|
| <u>testIdentifier</u> <u>OnDemandSingleEndedMeasurementJobControlSource</u> ::testIdentifier→ move to G.8152.1 <u>MtOnDemandDualEndedMeaJob</u> | <u>refactored:</u> <u>MtOnDemandDua</u> <u>lEndedMeaJob</u> | | |
| <u>measurementInterval</u> <u>OnDemandSingleEndedMeasurementJobControlSource</u> ::measurementInterval→ move to G.8152.1 <u>MtOnDemandDualEndedMeaJob</u> | refactored: <u>MtOnDemandDua</u> <u>lEndedMeaJob</u> | | |
| <u>messagePeriod</u> <u>OnDemandSingleEndedMeasurementJobControlSource</u> <u>::messagePeriod</u> → move to G.8152.1 <u>MtOnDemandDualEndedMeaJob</u> | refactored: <u>MtOnDemandDua</u> <u>lEndedMeaJob</u> | | |
| dataTlvLength OnDemandSingleEndedMeasurementJobControlSource ::dataTlvLength→ move to G.8152.1 MtOnDemandDualEndedMeaJob | refactored: <u>MtOnDemandDua</u> <u>lEndedMeaJob</u> | | |
| repetitionPeriod OnDemandSingleEndedMeasurementJobControlSource ::repetitionPeriod→ move to G.8152.1 MtOnDemandDualEndedMeaJob | refactored: <u>MtOnDemandDua</u> <u>lEndedMeaJob</u> | | |
| onDemandPerformanceData OnDemandSingleEndedMeasurementJobControlSource ::onDemandPerformanceData→ move to G.8152.1 MtOnDemandDualEndedMeaJob | refactored: <u>MtOnDemandDua</u> <u>lEndedMeaJob</u> | | |
| Inherited by OnDemandDualEndedMeasurementJobControlSink | | | |
| oamType OnDemandDualEndedMeasurementJobControlSink::Ty pe→ move to G.8152.1 MtOnDemandDualEndedMeaJob | refactored: <u>MtOnDemandDua</u> <u>IEndedMeaJob</u> | MtOnDeamndDualEn dedMeaJob is used for 1-way measurement. | |

| refactored: <u>MtOnDemandDua</u> <u>lEndedMeaJob</u> | |
|--|--|
| refactored: <u>MtOnDemandDua</u> <u>lEndedMeaJob</u> | |
| refactored: <u>MtOnDemandDua</u> <u>lEndedMeaJob</u> | |
| refactored: MtOnDemandDua lEndedMeaJob | |
| | |
| | MtOnDemandDua IEndedMeaJob refactored: MtOnDemandDua IEndedMeaJob refactored: MtOnDemandDua IEndedMeaJob refactored: MtOnDemandDua IEndedMeaJob refactored: MtOnDemandDua IEndedMeaJob |

Bibliography

[b-ITU-T X.yyy] Recommendation ITU-T X.yyy (date), *Title*.

[b-ONF TR-531] ONF TR-531_UML-YANG Mapping Guidelines (https://3vf60mmveq1g8vzn48q2o71a-wpengine.netdna-ssl.com/wp-content /uploads/2014/10/TR-531_UML-YANG_Mapping_Guidelines_v1.0.pdf)