IPv6 usage in Sweden

kurtis@netnod.se





How much IPv6 is there?

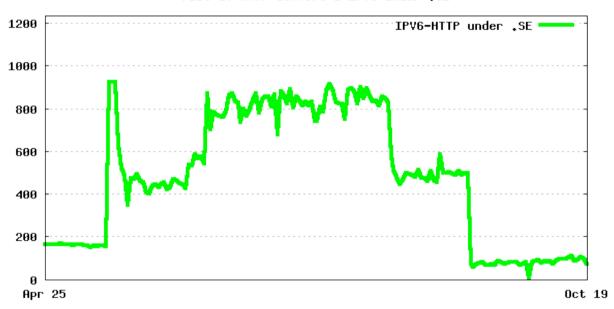
- Native traffic is per the account from providers non-exiting. Seems supported by other data
- Traffic separated between native, 6to4 and Teredo
- But having an address doesn't generate traffic,
 so let's try and look at real traffic at sites





From .SE stats

Plot av HTTP-servers i IPV6 under .SE

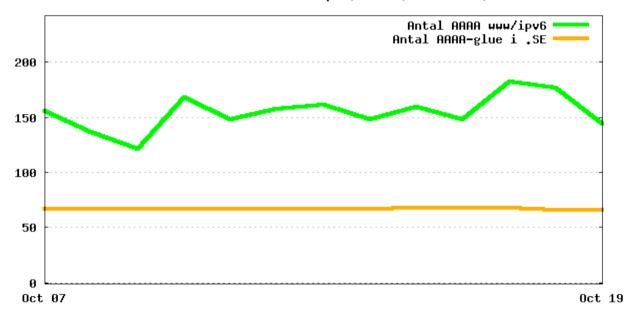






More .SE stats...

Plot av antal AAAA (www/ipv6.domain.se) under .SE







Operator offerings

- A large sub-set is offering trial services for IPv6
 - Delivery methods varies (some native, mostly tunnels)
 - But (mostly) without SLAs
 - But all operators are working on building out IPv6 delivery
 - Missing standardization for broadband networks (xDSL&FTTx) is an issue





Broadband networks

- 5 Municipal fiber networks provide IPv6 services, but not with SLAs and only for testing
 - In addition 5 municipalities in non-owned infrastructure is planning for IPv6
- 3 more have been allocated IPv6 blocks
 - But have so for four years...
- But interest in IPv6 is large
 - But also harmed by the lack of Broadband standards





Operators

- At Netnod we see
 - 24 allocated addresses
 - 15 in use
 - 52 connected networks
- Unfortunately we are not allowed to present traffic data...





View from Operator #1

- 100 Mbps peak for 6to4
- 200 Mbps peak Teredo
- 2 per thousand of peering traffic is IPv6
- Plans for roll out of native IPv6 as soon as possible





View from operator #2

- IPv6 implemented as an overlay network
- No Teredo gateway
- Total traffic is roughly 50Mbps
- Split on Teredo 5%, 6to4 25%, directly 'connected' 70%





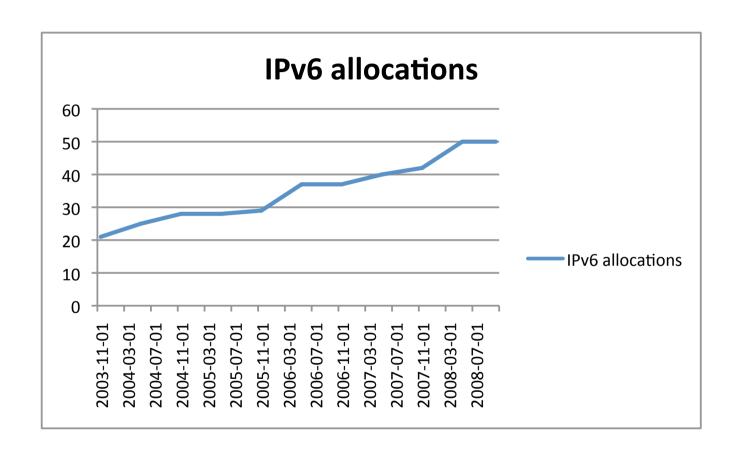
View from RIPE stat files

- RIPE NCC has done 57 IPv6 delegations to Swedish providers (1 Supernational)
 - 1/20
 - 1 /25
 - 37 /32
 - 7 /48 (IX prefixes)
 - 12 prefixes are registered as 32 <> 48 but are either /
 32s or will be returned to the pool for a larger block
 - There are 300 LIRs in Sweden and 387 ASNs delegated to Sweden





View from RIPE stats files







Content...

- But the interesting data is from content providers....
- This data is from several sources
 - Content providers WITH A/AAAA records
 - No relation to IPv6





Content providers

 One regional newspaper group have actually enabled all their content

over IPv6







Their stats

- From the period Jan I 2008 Sep 21 2008
- Only includes IPv6 access
- 11504 unique addresses
- Native spread on 55 /32s

Block	#	%
6to4	9569	83
native	1208	10.5
Teredo	277	2





OS Distribution

OS	#	%
OS X	6018	52
Vista	2421	21
XP	562	5
Other	2125	22





Content providers

- Having asked around
 - Major news-papers don't have a real plan for migration
 - The current IP version 'works'
 - National radio 'plans for 2009' deployment





"Another content provider"

- Data and analysis courtesy of Mikael Abrahamsson
- Three links to a pixel with A, A/AAA and AAAA
- Measured over ~I week







What transport was used

- 0.5% of users used IPv6 for the v4v6.gif
- 6% where able to download the v6only.gif
- For the v6only.gif
 - 89% were 6to4 access
 - 9% were Teredo
 - 2% were 'other' IPv6 space spread over 134 different /32s





OS Distribution

OS	% of IPv6 able
Windows Vista	79
Windows XP	18
Max OS X	5
Linux (Ubuntu)	0.3
Linux (Unspecified)	0.2
Windows 2003	0.1
Windows CE	0.02





www.netnod.se

- From Nov 2 2006 Oct 20 2008
- 3275 unique IP addresses
 - 3040 if you remove Netnod/Autonomica :-)
 - Native spread on 36 /32s

Block	#	%
Native	2615	86
6to4	400	13
Teredo	25	0.8



