

## Packet-oriented QoS management model for a wireless Access Point

draft-jobert-iccrg-ip-aware-ap-00.txt IETF 87, July 2013, Berlin

<u>Presenter:</u> Philippe Cadro - philippe.cadro@orange.com

Authors of the presentation:

William Diego, Sébastien Jobert, Isabelle Hamchaoui {william.diego; sebastien.jobert; isabelle.hamchaoui}@orange.com

## Why this Internet-Draft?

- Internet mobile traffic grows rapidly... but no model for packet-based QoS management over the radio segment has been documented
  - without such models taking into account the IP layer in the wireless Access Point for QoS management, some of the mechanisms involving the IP layer (AQM, ECN, ...) are irrelevant to cellular networks
  - common models for simulation activity are useful
- Overview of the I-D is provided here, as well as initial simulation results (based on NS-3)
- Objective: initiate discussion on the mailing list!

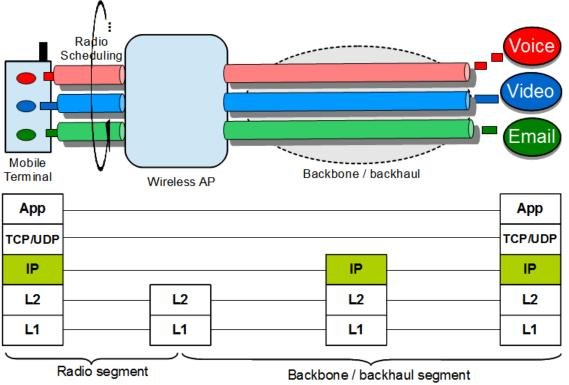
## **Current QoS model in Mobile Cellular Networks**

#### **Connection-oriented QoS management in mobile networks**

- Several bearers per terminal (one per QoS level); traffic oriented at bearer endpoints
- Bearers setup via control plane signaling protocols, including input to the radio scheduler
- IP layer normally not treated by the (e)NB, which acts as a relay
- Multi-bearer QoS model is very similar to access architectures proposed in the late 90s for residential fixed services on ADSL

## In the current context, this model raises issues in terms of:

- Scalability (number of bearers)
- Efficiency (signaling load)
- Performance (bearer establishment delay)



## **Packet-oriented QoS model for Mobile Networks**

#### **IP basis features**

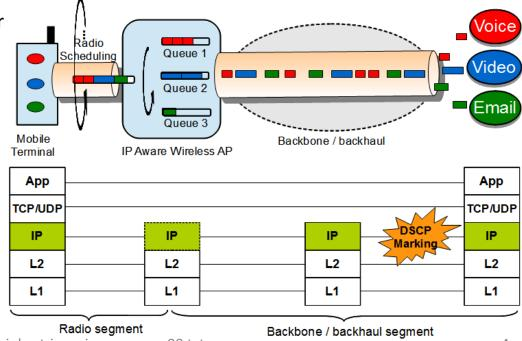
- IP networks natively operate packets, commonly conveyed in connectionless mode
- IP QoS naturally managed on a packet by packet basis (DSCP/ToS field)

#### IP aware model

- Mobile terminal connectivity may still be operated in connection-oriented mode through a bearer
- But QoS management is performed in packet mode: DSCP/ToS field controls the QoS in the bearer
- DSCP taken into account when scheduling packets on radio interface
- Addition of an IP stage (queue management) in IP aware wireless AP
- QoS management inside a single bearer

#### Advantages:

- Easy deployment/operation
- Allows implementation of IP mechanisms as AQM, ECN, etc
- Leads to a graceful fixed/mobile functional convergence

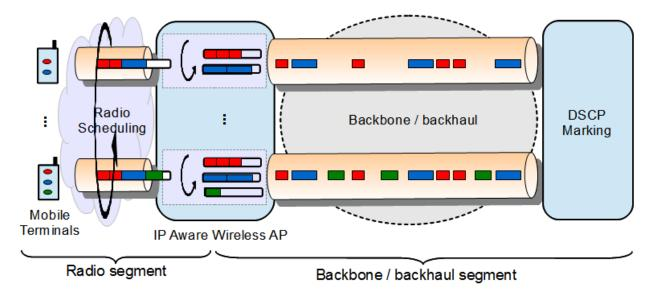


draft-jobert-iccrg-ip-aware-ap-00.txt

## Possible models (intra-bearer/inter-bearer)

#### Model for intra-bearer arrangement

- Addition of an IP queuing stage per user prior to the radio scheduler, without changing the overall radio resources allocation between the various mobile terminals (intra-bearer arrangements only)
- Prioritization of the sensitive packets transmitted on the radio interface based on the DSCP marking, without impact on the cell throughput



#### Models for inter-bearer arrangement

- Radio resource allocation depends on the traffic mix offered to the mobile terminal
- More radio resources to users operating high priority traffic (inter-bearer arrangements), therefore with potential impacts on the cell throughput

## **Conclusions and next steps**

#### IP aware model

- It is in line with usual Internet paradigms, based on connectionless packet-oriented QoS management
- It is easy to deploy and operate
- It allows the activation of IP mechanisms discussed in ICCRG (AQM, ECN, etc) in the IP aware wireless AP, because the IP layer is now treated by the (e)NB in this model
- It leads to a graceful fixed/mobile functional convergence

#### Next steps

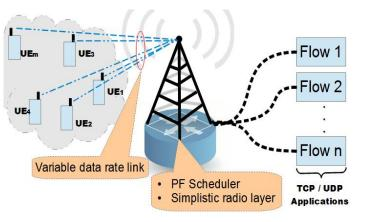
- Intra-bearer model has been presented in this version of the draft
  - Initial simulations results are provided in annex of this presentation
  - More advanced simulations on radio segment based on LENA NS-3 module planned
  - Investigations on-going about where to position exactly the various queues in the IP aware wireless AP in an LTE eNB (e.g. PDCP, RLC, MAC layers)
- Inter-bearer model(s) will be provided later
- Feedback from IRTF/IETF community is welcome!

# **Thanks You**

# Annex: initial simulation results based on NS-3 (intra-bearer model)

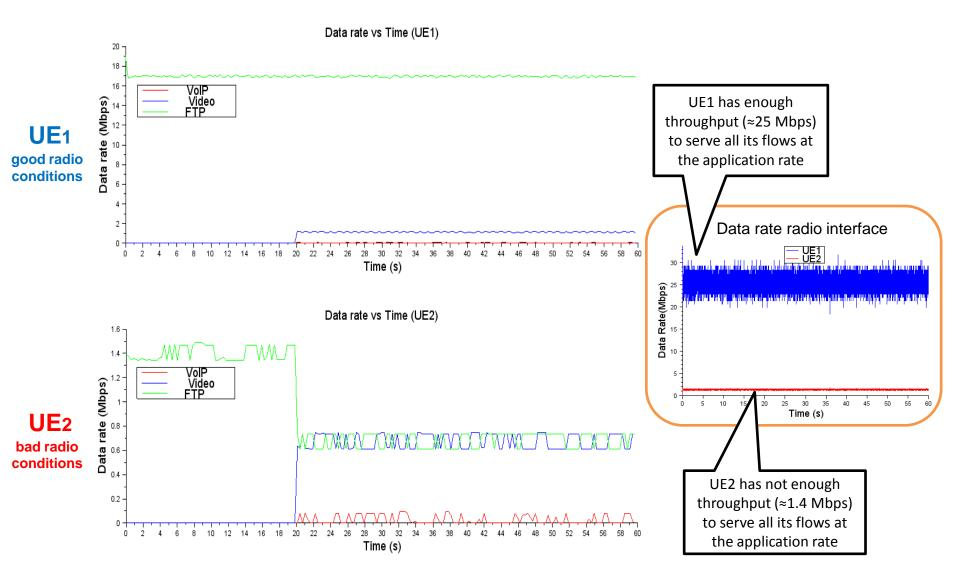
## Simulation: Model for intra-bearer arrangement

- LTE network configuration: frequency band = 20MHz (100 Physical Resources Blocks), no radio loss
- Radio scheduling algorithm: Proportional Fair
- IP non-preemptive Priority Queuing system added before this radio scheduler, without influencing it. 3 finite queues per UE: highest priority queue with strict priority, and two other queues in Round Robin
- Three independent application streams: Best Effort BE/FTP (TCP cubic), Medium AF/Video (TCP cubic) and Premium EF/VoIP (UDP). FTP starts first, then Video and VoIP (at time t = 20s).
- One terminal in good radio conditions UE1 (CQIs vary uniformly in [10, 15])
- One terminal in bad radio conditions UE2 (CQIs vary uniformly in [1, 5]) NB: full CQI range is [1-15]

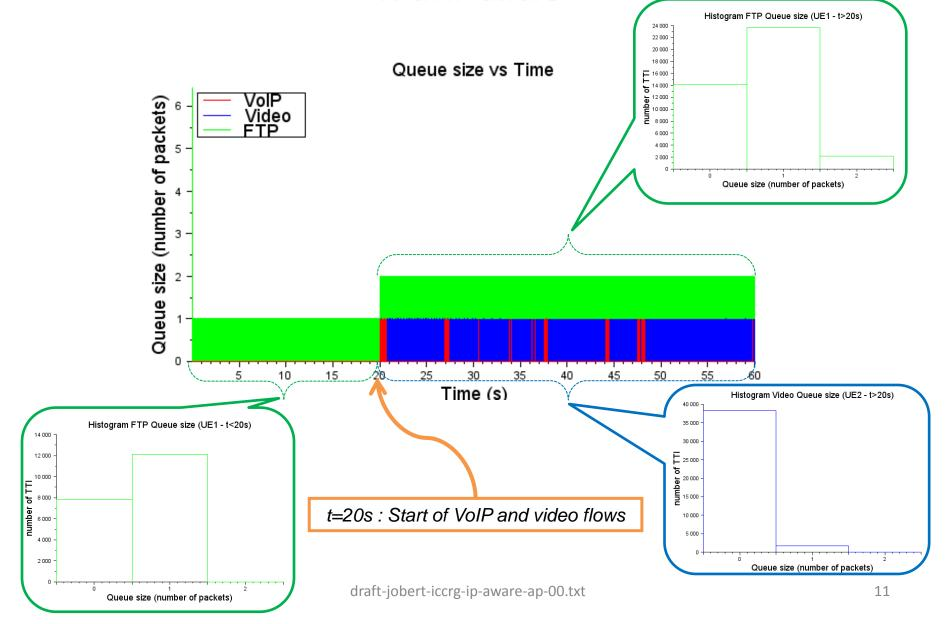


Number of terminals	2
Transmission Time Interval (TTI) duration	1 ms
Data rate of VoIP traffic (UDP) (EF) ( $t_0 = 20s$ )	68.8 kbps
Data rate of Video (TCP) (AF) $(t_0 = 20s)$	Application rate: 1 Mbps
Data rate of FTP (BE) $(t_0 = 0s)$	Application rate: 15 Mbps
Packet size of VoIP traffic	172 bytes
Packet size of Video traffic	1460 bytes
Packet size of FTP traffic	1460 bytes
Queue size (prioritized and non-prioritized)	15 000 Packets
Simulation time	60 seconds

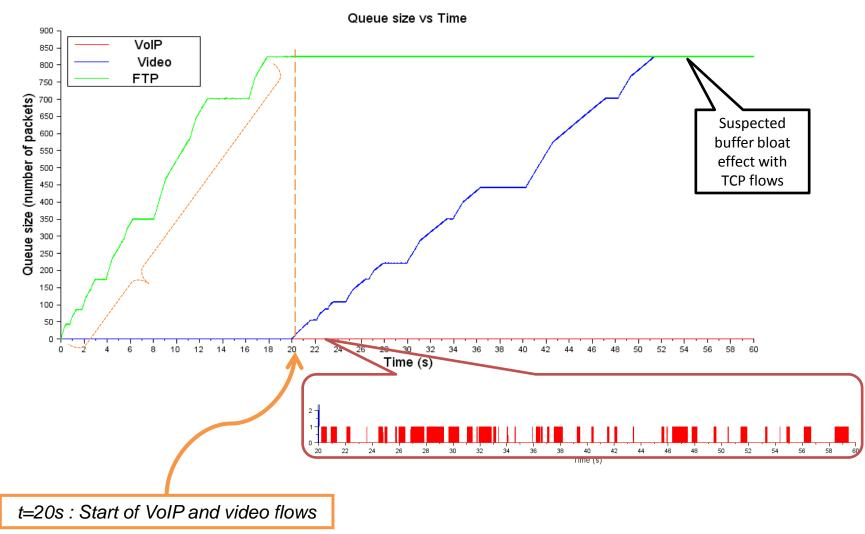
## Simulation: Data rate UE1 vs UE2 With IP-aware



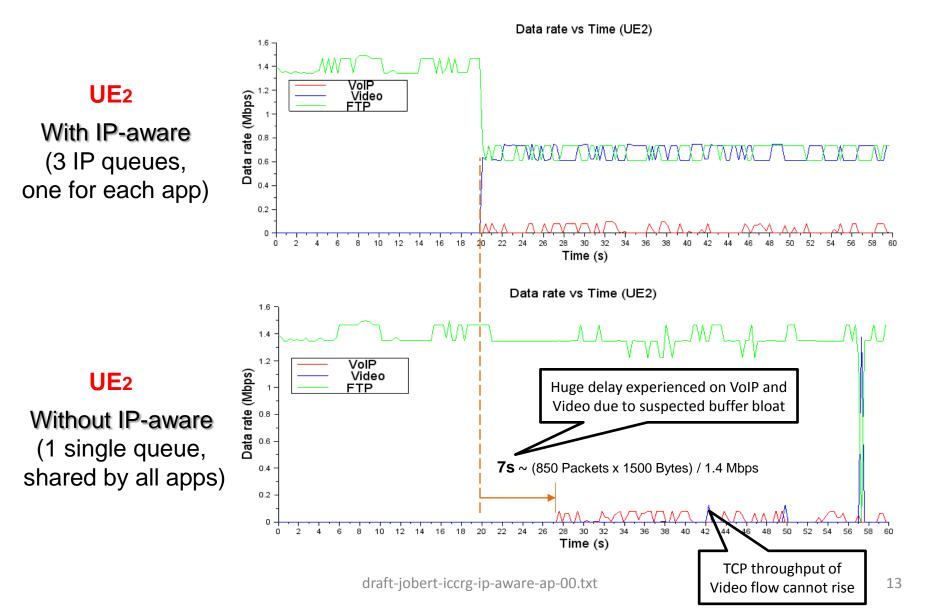
### Simulation: Queue state UE1 With IP-aware



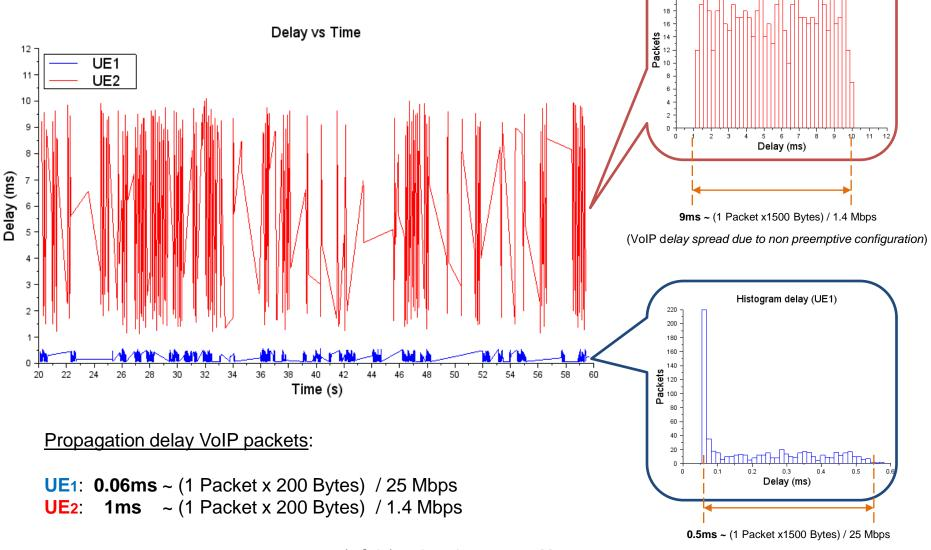
## Simulation: Queue state UE<sub>2</sub> With IP-aware



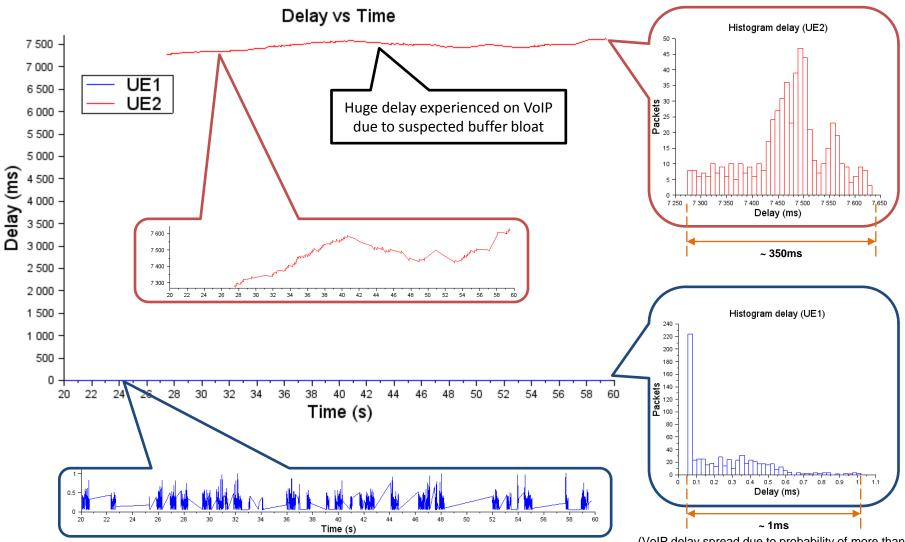
## Simulation: Data rate UE<sub>2</sub> With IP-aware vs Without IP-aware



# **Simulation:** VoIP Delay UE1 vs UE2 With IP-aware



## Simulation: VoIP Delay UE1 vs UE2 Without IP-aware



(VoIP delay spread due to probability of more than one packet in the queue at the same time)