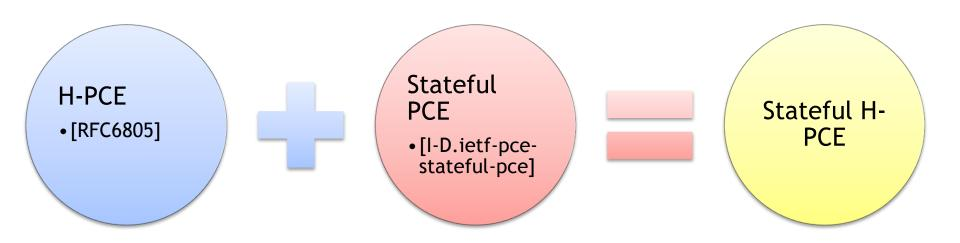
# Hierarchical Stateful Path Computation Element (PCE)

draft-dhodylee-pce-stateful-hpce-00

Dhruv Dhody	Huawei
Young Lee	
Daniele Ceccarelli	Ericsson
Jongyoon Shin	SK Telecom
Daniel King	Lancaster University
Oscar Gonzalez de Dios	Telefonica

### Hierarchical Stateful PCE



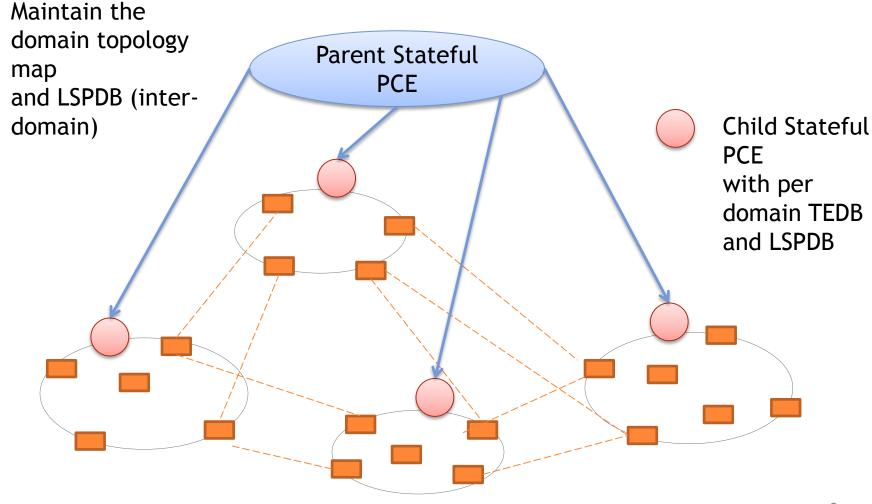
Hierarchical PCE architecture with Parent and Child PCE to compute inter-domain E2E paths

Uses network state (TED) and active paths (LSPDB) during path computation Delegation

PCE-Initiated

Combining the two capability for multidomain, multilayer scenario.

### Hierarchical Stateful PCE



# Update to Stateful PCE

### PCRpt message (Child PCE to Parent PCE)

- LSP State report
  - Child PCE sends LSP state reports to Parent PCE as well
- State Synchronization
  - Child PCE synchronizes state after session up with parent PCE
- LSP Delegation
  - Child PCE can further delegate control to Parent PCE

### PCUpd Message (Parent PCE to Child PCE)

 Parent PCE requests modification of attributes on a Child PCE's TE LSP

### PCInitiate Message (Parent PCE to Child PCE)

Parent PCE request initiation of an LSP though the child PCE

# Passive Stateful Operations

H-PCE procedures to compute end to end path.

PCC signals the path, it reports the status of the LSP to its domain PCE (child PCE).

Same as RFC6805 and stateful PCE

Child PCE further propagates the status to the parent PCE via PCRpt message.

A local policy at C-PCE MAY dictate which LSPs to be reported to the P-PCE.

State Synchronization between child & Parent PCE.

## **Active Stateful Operations**

### LSP Delegation

- PCC grants right to a PCE to update LSP parameters
- Child PCE may further delegate to Parent PCE
  - Based on local policy
- PCRpt message

### Path Computation

- Parent PCE use the same procedure as RFC6805
- Both Parent and Child PCE can refer to LSPDB

### LSP Updation

- Parent PCE update the LSP parameters for delegated LSP.
- Child PCE further propagates to the PCC.
- PCUpd message

#### LSP Status

- PCC report the status of LSP to the child PCE.
- Child PCE further propagates to Parent PCE

## **PCE Initiation Operation**

[I-D.ietf-pce-pce-initiated-lsp]
describes the setup,
maintenance and teardown of
LSPs, without the need for
local configuration on the PCC.

 Thus allowing for a dynamic network that is centrally controlled and deployed. In case of inter-domain LSP in Hierarchical PCE architecture, the initiation operations can be carried out at the Parent PCE.

 Parent PCE can send the PCInitiate message to the Child PCE (the Ingress domain PCE); the PCE further propagates the initiate request to the PCC to setup E2E LSP.

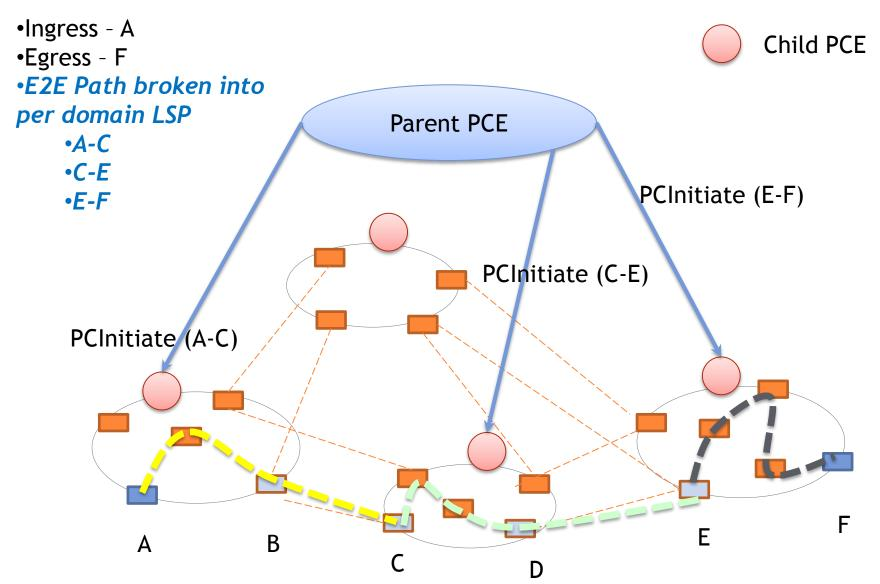
### Per Domain Stitched LSP

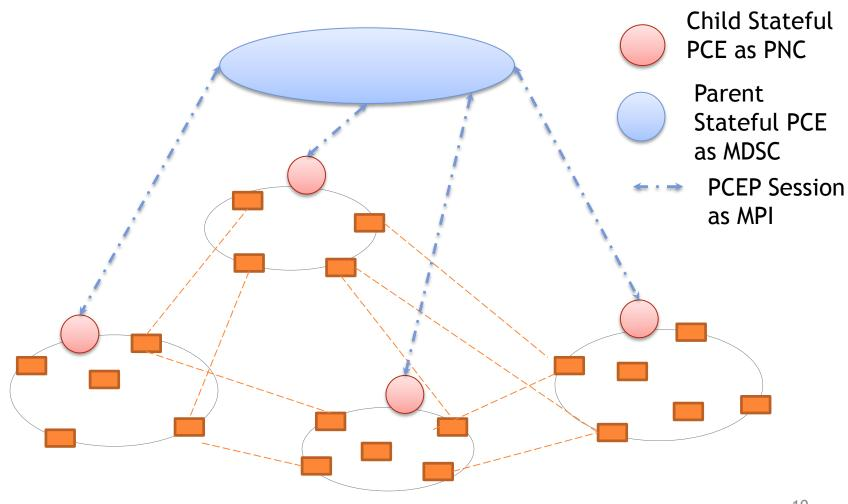
The hierarchical PCE architecture as per [RFC6805] is primarily used for E2E LSP.

With PCE-Initiated capability, another mode of operation is possible, where multiple intradomain LSP are initiated in each domain which are further stitched to form an E2E LSP.

 The Parent PCE sends PCInitiate message to each Child PCE separately to initiate individual LSP segments along the domain path.

### Per Domain Stitched LSP





## Next Steps

- Feedback from WG
  - Is this useful?
  - Is the mechanism correct?
    - PCEP architecture
      - Stateful PCE
      - H-PCE
  - Applicability of PCEP as an interface in ACTN?

Thanks!

### **BACKUP SLIDES**

